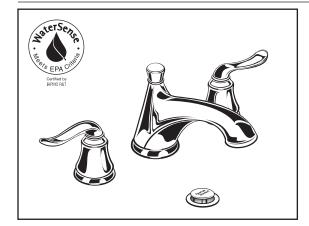


## TWO-HANDLE WIDESPREAD LAVATORY FAUCET

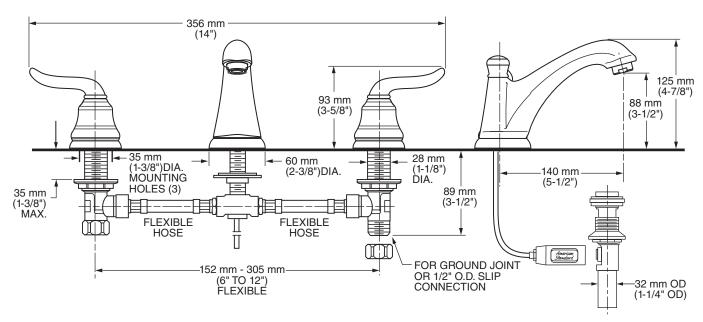
WITH BRASS SPOUT



#### **MODEL NUMBER:**

☐ 4508.801 Princeton Widespread

Metal Speed Connect® pop-up drain. Metal lever handle.



#### **GENERAL DESCRIPTION:**

Cast brass valve bodies with flexible hose connections for 6" to 12" (152 mm to 305 mm) installations. 1/4 turn washerless ceramic disc valve cartridges. Cast brass spout. One-half inch male inlet shanks with brass coupling nuts. 20" (500 mm) long flexible stainless steel drain cable is pre-assembled to faucet body. Metal Speed Connect ® drain body with 1-1/4 inch (32 mm) tail piece. 1.2 gpm/4.5 L/min. maximum flow rate.

#### **PRODUCT FEATURES:**

**Ceramic Disc Valve Cartridge:** Assures a lifetime of drip-free performance.

**Brass Construction:** Durable. Ideal for prolonged contact with water. Provides the finest surface for application of colors and finishes.

#### **Exclusive Speed Connect Metal Drain:**

- Fewer parts. Installs in less time.
- No adjustments required seals the first time, every time.
- Flexible stainless steel cable installs effortlessly in tight spaces.

**Lead Free:** Faucet contains ≤ 0.25% total lead content by weighted average.

#### SUGGESTED SPECIFICATION

Two-handle widespread lavatory faucet shall feature cast brass valve bodies with flexible hose connections for 6" to 12" installations. Shall also feature 1/4 turn washerless ceramic disc valve cartridges. Shall also feature a metal drain body with stainless steel cable actuation. Fitting shall be American Standard Model #4508.801.

© 2015 AS America, Inc. Revised 12/15



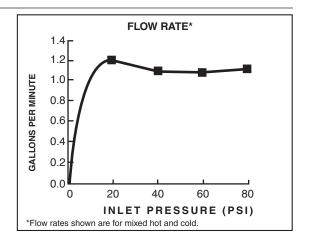
### PRINCETON®

# TWO-HANDLE WIDESPREAD LAVATORY FAUCET WITH BRASS SPOUT

#### **CODES AND STANDARDS**

These products meet or exceed the following codes and standards:

ANSI A117.1 ASME A112.18.1 CSA B125.1 NSF 61/Section 9 and Annex G



			Finish Options		
Draduat			Polished Chrome	Oil Rubbed Bronze	PVD Satin Nickel
Product Number	Description		002	224	295
4508.801	Princeton Widespread with metal Speed Connect® pop-up drain. Metal lever handles.	E			-



Meets the American Disabilities Act Guidelines and ANSI A117.1 Requirements for the physically challenged.

AERATOR MODIFICATIONS***	Parts Suffix**	
0.5 gpm (1.9 Lpm) PCA* Spray	F05	
0.5 gpm (1.9 Lpm) Vandal Resistant PCA Spray	V05	
1.0 gpm (3.8 Lpm) PCA Aerator	F10	
1.0 gpm (3.8 Lpm) Vandal Resistant PCA Aerator	V10	
1.2 gpm (4.5 Lpm) Vandal Resistant PCA Aerator	V12	
1.5 gpm (5.7 Lpm) Vandal Resistant PCA Aerator	V15	

<sup>\*</sup>PCA — Pressure Compensating

© 2015 AS America, Inc. Revised 12/15

<sup>\*\*</sup>To modify a product, add suffix after the 4th digit (ex. 2064F05101.002)

<sup>\*\*\*</sup>Modified product models are **NOT** WaterSense certified.