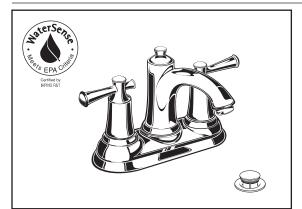


PORTSMOUTH® TWO-HANDLE CENTERSET LAVATORY FAUCET

WITH BRASS TRADITIONAL SPOUT



MODEL NUMBER:

Metal lever handles.

Metal cross handles.

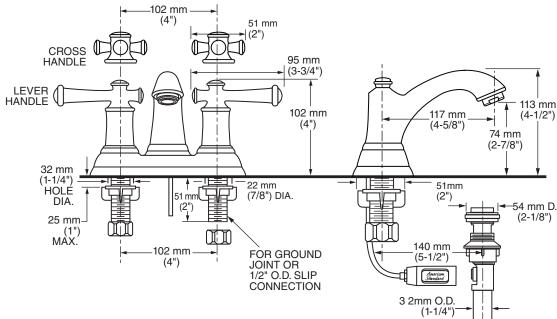
7415.201 Portsmouth Centerset Metal Speed Connect[®] pop-up drain.



7415.221 Portsmouth Centerset Metal Speed Connect[®] pop-up drain.

op-up drain.

7415.201 Shown



GENERAL DESCRIPTION:

Durable cast brass spout. 1/4 turn washerless ceramic disc valve cartridges. Choice of metal lever or metal cross handles. One-half inch brass male inlet shanks with brass supply nuts. 20 inch (500 mm) long flexible stainless steel drain cable is pre-assembled to faucet body. Metal Speed Connect[®] drain body with 1-1/4 inch (32 mm) tail piece. 1.2 gpm/4.5 L/min. maximum flow rate.

PRODUCT FEATURES:

Brass Spout & Waterway: Durable. Easy to clean. Ideal for prolonged contact with water.

Ceramic Disc Valve Cartridge: Assures a lifetime of smooth handle operation and drip-free performance.

- Exclusive Speed Connect Metal Drain:
- Fewer parts. Installs in less time.
- No adjustments required seals the first time, every time.
- Flexible stainless steel cable installs effortlessly in tight spaces.

Lead Free: Faucet contains $\leq 0.25\%$ total lead content by weighted average.

SUGGESTED SPECIFICATION

4" centerset lavatory faucet shall feature cast brass spout. Shall also feature 1/4 turn washerless ceramic disc valve cartridges. Shall also feature a metal drain body with stainless steel cable actuation. Fitting shall be American Standard Model # 7415.____.

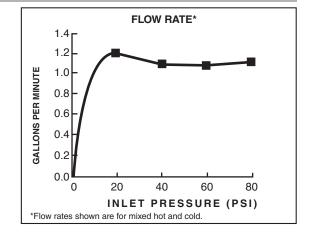


PORTSMOUTH® TWO-HANDLE CENTERSET LAVATORY FAUCET WITH BRASS TRADITIONAL SPOUT

CODES AND STANDARDS

These products meet or exceed the following codes and standards:

ASME A112.18.1 CSA B125.1 NSF 61/Section 9 and Annex G



			Finish Options		
	Dreduct		Polished Chrome	Oil Rubbed Bronze	PVD Satin Nickel
	Product Number	Description	002	224	295
Ĩ	7415.201	Portsmouth 2 Handle Centerset with Metal Speed Connect [®] For pop-up drain. Metal lever handles.			
Ĩ	7415.221	Portsmouth 2 Handle Centerset with Metal Speed Connect pop-up drain. Metal cross handles.			



Meets the American Disabilities Act Guidelines and ANSI A117.1 Requirements for the physically challenged.

AERATOR MODIFICATIONS***	Parts Suffix**	
0.5 gpm (1.9 Lpm) PCA* Spray	F05	
0.5 gpm (1.9 Lpm) Vandal Resistant PCA Spray	V05	
1.0 gpm (3.8 Lpm) PCA Aerator	F10	
1.0 gpm (3.8 Lpm) Vandal Resistant PCA Aerator	V10	
1.2 gpm (4.5 Lpm) Vandal Resistant PCA Aerator	V12	
1.5 gpm (5.7 Lpm) Vandal Resistant PCA Aerator	V15	

*PCA — Pressure Compensating

**To modify a product, add suffix after the 4th digit (ex. 2064F05101.002)

***Modified product models are NOT WaterSense certified.