SHOWER Pressure Balancing Shower System - Tub and Shower G-7280-LM42S









# Information

- 1/2" pressure balance valve with diverter and trim
- 8" showerhead with 12" wall-mounted shower arm
- Showerhead features no-clog, easy-clean spray nozzles
- 6" contemporary tub spout
- Optional extension kit
- Showerhead flow rate  $\leq$  1.8 max gpm
- ADA
- CALGreen









- 1/2" rough valve w/diverter, trim plate, and handle
- 8" showerhead with 12" arm and flange
- 6" tub spout w/spout ring
- Showerhead features no-clog, easy-clean spray nozzles
- 1/2" rough valve flow rate from spout ~ 6 gpm @ 60 psi

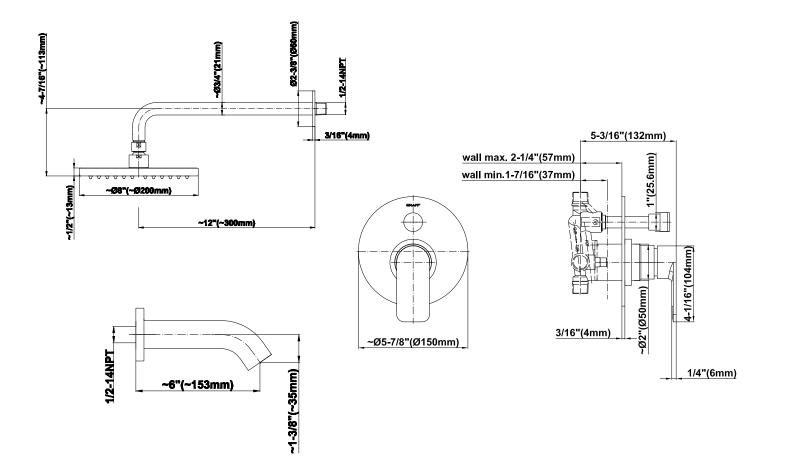
#### Available Finishes

- Polished Chrome
   G-7280-LM42S-PC
- Steelnox<sup>®</sup> G-7280-LM42S-SN
- Olive Bronze G-7280-LM42S-OB
- Polished Nickel G-7280-LM42S-PN
- Architectural Black<sup>™</sup>
   G-7280-LM42S-PC/BK
- Architectural White
   G-7280-LM42S-PC/WT

#### Warranty

• Limited lifetime warranty

For complete warranty information go to www.graff-faucets.com/en-nam/warranty



The measurements shown are for reference only. Products and specifications shown are subject to change without notice. Revised 07/2012. www.graff-faucets.com | phone: 800-954-4723

# SHOWER Concealed Pressure Balancing Valve Rough w/Diverter **G-7055**





# Information

- Anti-scald protection
- 1/2" universal inlets/outlets with male threads
- Built-in service stops
- Push-button diverter
- For use with tub & shower configuration
- Supplied with protective plastic guard



- Unfinished Brass
- Unfinished Architectural Brushed Brass White



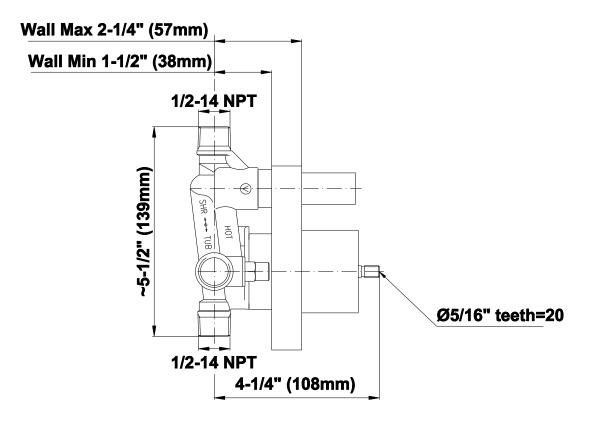


- Anti-scald protection
- 1/2" universal inlets/outlets with male threads
- Built-in service stops
- Push-button diverter
- For use with tub & shower configuration
- Supplied with protective plastic guard

## Warranty

Limited lifetime warranty

For complete warranty information go to www.graff-faucets.com/en-nam/warranty



The measurements shown are for reference only. Products and specifications shown are subject to change without notice. Revised 06/2014. www.graff-faucets.com | phone: 800-954-4723

# SHOWER Sento Pressure Balancing Valve Trim with Handle and Diverter **G-7080-LM42S-T**





# Information

- Single metal lever handle
- Decorative trim plate
- Includes push-button diverter
- Use with G-7055 pressure balancing rough valve for shower and tub configurations
- To complete package, you must order rough valve
- ADA



- Unfinished Brass
- Unfinished Architectural Brushed Brass White





- Single metal handle, decorative trim plate
- Includes push-button diverter
- Use with G-7055 pressure balancing rough valve

## Available Finishes

- Polished Chrome G-7080-LM42S-PC
- Steelnox<sup>®</sup> G-7080-LM42S-SN
- Olive Bronze G-7080-LM42S-OB
- Polished Nickel G-7080-LM42S-PN
- Architectural Black<sup>™</sup>
   G-7080-LM42S-PC/BK
- Architectural White G-7080-LM42S-PC/WT

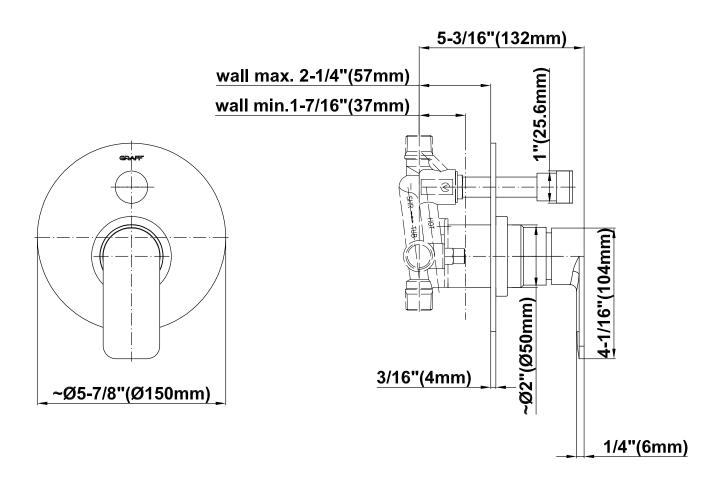
### Code Compliance

• ADA

#### Warranty

Limited lifetime warranty

For complete warranty information go to www.graff-faucets.com/en-nam/warranty



The measurements shown are for reference only. Products and specifications shown are subject to change without notice. Revised 07/2012. <u>www.graff-faucets.com</u> | phone: 800-959-4723





# Information

- 1/4" thick
- 169 no-clog, easy-clean rubber spray nozzles
- Recommended use with ceiling shower arm
- Recommended for use at no more than 10 degrees tilt
- Showerhead flow rate  $\leq$  1.8 max gpm
- CALGreen







- 1/4" thick
- 169 no-clog, easy-clean rubber spray nozzles
- Showerhead flow rate ≤ 1.8 max gpm

## Available Finishes

- Polished Chrome
   G-8449-PC
- Brushed Nickel
   G-8449-PN
- Polished Nickel G-8449-BNi
- Unfinished Brass\* G-8449-UB\*
- Steelnox G-8449-SN
- Olive Brass\*
   G-8449-OB\*
- Architectual Black with Chrome Accents\* G-8449-PC/BK\*
- Brushed Gold\*
   G-8449-BAU

\* Special order finish- call for availability

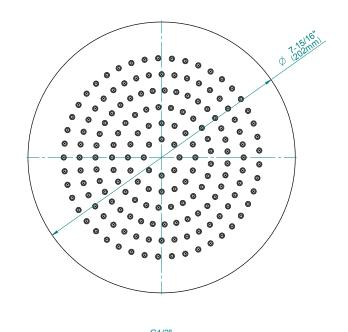
## Code Compliance

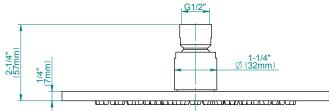
CALGreen

#### Warranty

Limited lifetime warranty

For complete warranty information go to www.graff-designs.com/en-nam/warranty





The measurements shown are for reference only. Products and specifications shown are subject to change without notice. Revised 12/2017
<u>www.graff-designs.com</u> | phone: 800-954-4723





## Information

- Includes arm and solid round flange
- 1/2" NPT male thread inlet
- For use with all showerheads



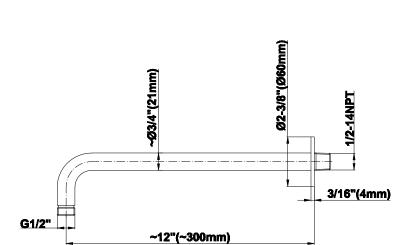


- Includes arm and round flange
- 1/2" NPT male thread inlet
- For use with all showerheads

#### Warranty

Limited lifetime warranty

For complete warranty information go to www.graff-designs.com/en-nam/warranty



# GRAFF

### Available Finishes

- Polished Chrome G-8503-PC
- Polished Nickel
   G-8503-PN
- Brushed Nickel G-8503-BNi
- Unfinished Brushed Brass\* G-8503-UBB\*
- Unfinished Brass\*
   G-8503-UB\*
- Matte Black\*
   G-8503-MBK\*
- Architectural Black\*
   G-8503-BK\*
- Architectural White\* G-8503-WT\*
- Steelnox (Satin Nickel)\* G-8503-SN\*
- Olive Brass\*
   G-8503-OB\*
- Gunmetal\* G-8503-GM\*
- Vintage Brushed Brass\*
   G-8503-VBB\*
- OR'osa PVD\*
   G-8503-RG\*
- Brushed OR'osa PVD\* G-8503-BRG\*
- Onyx PVD\* G-8503-OX\*
- Brushed Onyx PVD\*
   G-8503-BOX\*
- Polished Brass PVD\* G-8503-PB\*
- Brushed Brass PVD\* G-8503-BB\*
- 24K Brushed Gold\* G-8503-BAU\*
- 24K Gold\* G-8503-AU\*
- Gunmetal Distressed\* G-8503-GMD\*

\* Special order finish- call for availability

The measurements shown are for reference only. Products and specifications shown are subject to change without notice. Revised 10/2019
<u>www.graff-designs.com</u> | phone: 800-954-4723





# Information

- Includes spout ring
- 1/2" NPT female thread inlet
- Tub spout flow rate  $\sim 19.8 \text{ gpm} @60 \text{ psi}$







- Includes spout ring
- 1/2" NPT female thread inlet

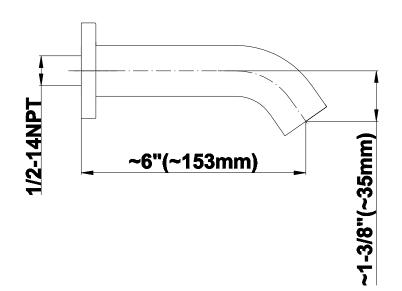
## Available Finishes

- Polished Chrome G-8555-PC
- Steelnox® G-8555-SN
- Olive Bronze G-8555-OB
- Polished Nickel G-8555-PN
- Architectural Black<sup>™</sup> G-8555-PC/BK
- Architectural White G-8555-PC/WT

#### Warranty

• Limited lifetime warranty

For complete warranty information go to www.graff-faucets.com/en-nam/warranty



The measurements shown are for reference only. Products and specifications shown are subject to change without notice. Revised 07/2012. www.graff-faucets.com | phone: 800-954-4723