

G-7240-LM40S

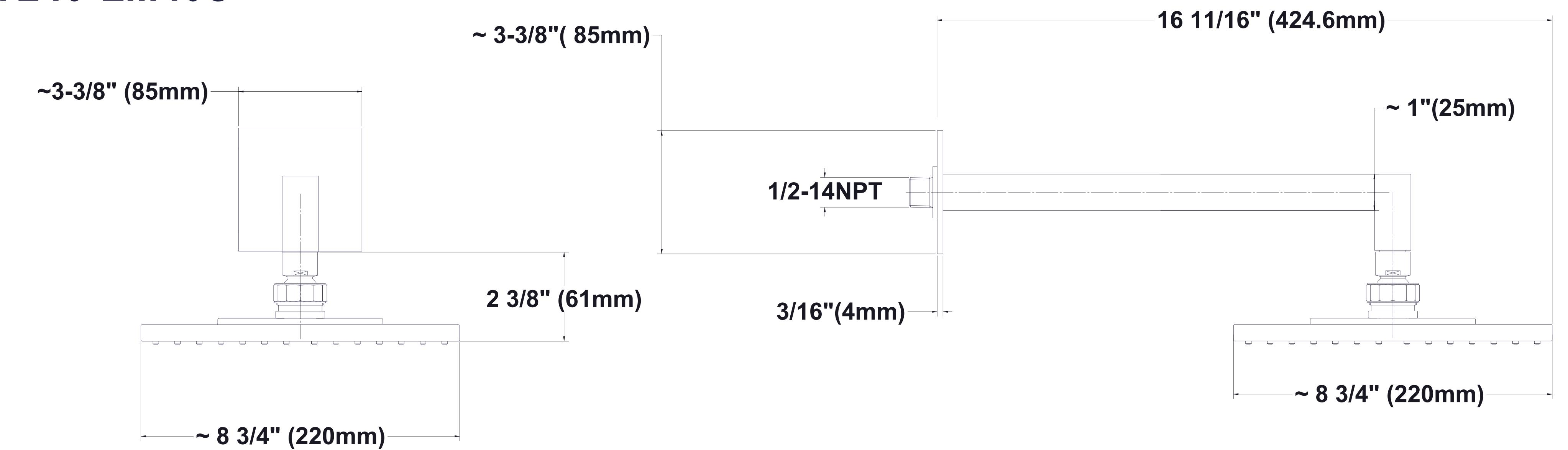


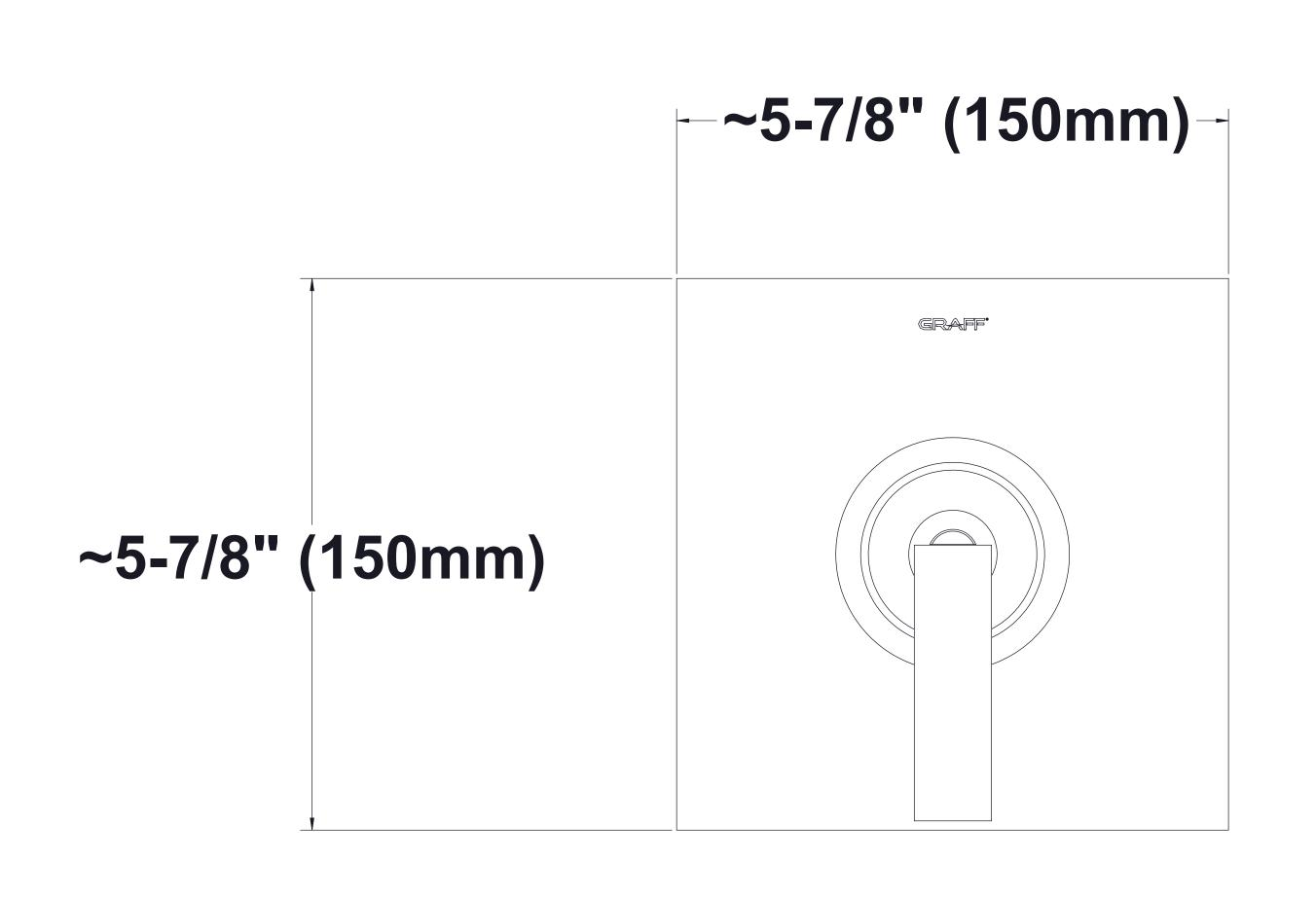


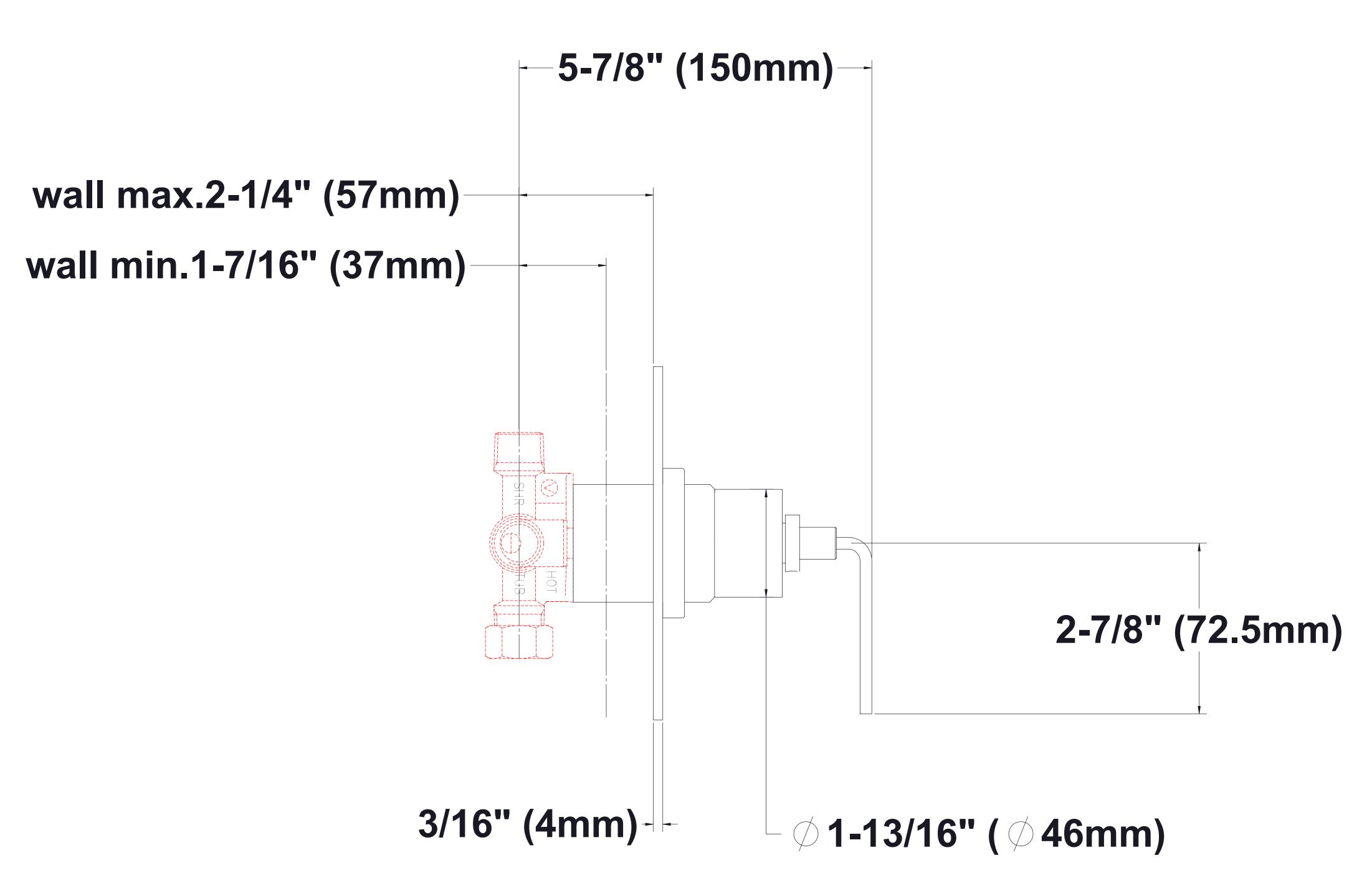
Information

- 1/2" Rough Valve, Trim Plate, and Handle
- 8" Showerhead with 12" Arm & Flange
- Showerhead Features No-Clog, Easy-Clean Spray Nozzles
- 1/2" Rough Valve Flow Rate ~7.5 gpm @60 psi
- Flow Rates: showerhead ≤2.0 max gpm
- ADA
- CALGreen

G-7240-LM40S









G-7005



Information

- Anti-scald protection
- 1/2" universal inlets/outlets with male threads
- Built-in service stops
- For use with shower only configuration
- Supplied with protective plastic guard



Polished Chrome



Steelnox® (Satin Nickel)





Product Features

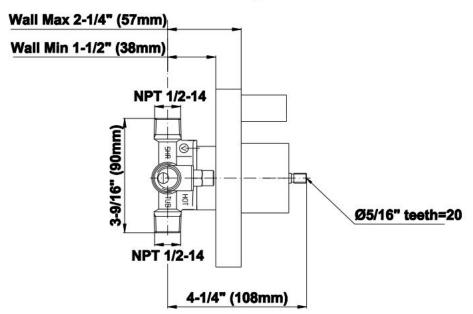
- Anti-scald protection
- 1/2" universal inlets/outlets with male threads
- Built-in service stops
- For use with shower only configuration
- Supplied with protective plastic guard

Warranty

• Limited lifetime warranty

For complete warranty information go to www.graff-faucets.com/en/info/faqs

Pressure Balance Rough G-7005





G-7040-LM40S-T



Information

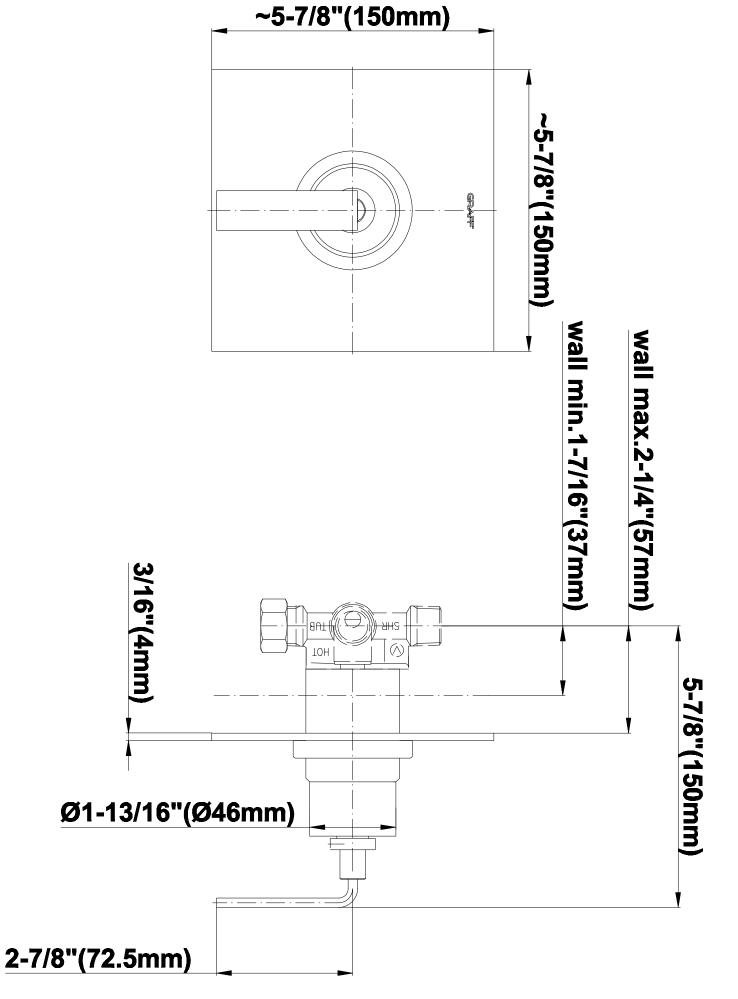
- Single metal lever handle
- Decorative trim plate
- Use with G-7005 pressure balancing rough valve for shower-only configurations
- To complete package, you must order rough valve
- ADA



Polished Chrome



Steelnox® (Satin Nickel)







Information

- 1/4" thick
- 144 no-clog, easy-clean rubber spray nozzles
- Recommended use with ceiling shower arm
- Recommended for use at no more than 10 degrees tilt
- Showerhead flow rate ≤ 1.8 max gpm
- CALGreen







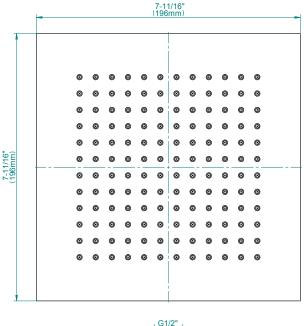
Steelnox® (Satin Nickel)

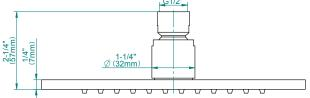




Product Features

- 1/4" thick
- 144 no-clog, easy-clean rubber spray nozzles
- Showerhead flow rate ≤ 1.8 max gpm





Available Finishes

- Polished Chrome G-8438-PC
- Brushed NickelG-8438-PN
- Polished Nickel G-8438-BNi
- Unfinished Brass*
 G-8438-UB*
- Steelnox
 - G-8438-SN
- Olive Brass* G-8438-OB*
- Architectual Black with Chrome Accents*
 G-8438-PC/BK*
- Gold* G-8438-AU*
- Brushed Gold*G-8438-BAU

Code Compliance

CALGreen


Warranty

• Limited lifetime warranty

For complete warranty information go to www.graff-designs.com/en-nam/warranty

^{*} Special order finish- call for availability





Information

- Includes arm and square flange
- 1/2" NPT male thread inlet
- For use with all showerheads (especially G-8438)







Steelnox® (Satin Nickel)

