SHOWER Contemporary Pressure Balancing Shower Set (Rough & Trim) G-7230-LM42S







Information

- 1/2" Rough Valve, Trim Plate, and Handle
- 8" Showerhead with 12" Arm & Flange
- Showerhead flow rate $\leq 1.8 \text{ max gpm}$
- Showerhead features no-clog, easy-clean spray nozzles
- Optional extension kit
- 1/2" rough valve flow rate ~7.5 gpm @60 psi
- ADA
- CALGreen







- 1/2" rough valve, trim plate, and handle
- 8" showerhead with 12" arm and flange
- Showerhead features no-clog, easy-clean spray nozzles
- 1/2" rough valve flow rate
 - ~ 7.5 gpm @ 60 psi

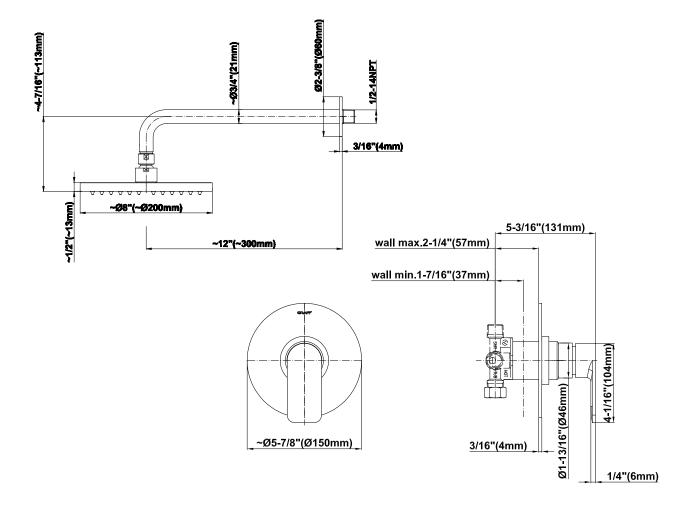
Available Finishes

- Polished Chrome
 G-7230-LM42S-PC
- Steelnox® G-7230-LM42S-SN
- Olive Bronze G-7230-LM42S-OB
- Polished Nickel G-7230-LM42S-PN
- Architectural Black[™]
 G-7230-LM42S-PC/BK
- Architectural White G-7230-LM42S-PC/WT

Warranty

• Limited lifetime warranty


For complete warranty information go to www.graff-faucets.com/en-nam/warranty



The measurements shown are for reference only. Products and specifications shown are subject to change without notice. Revised 07/2012. www.graff-faucets.com | phone: 800-954-4723

SHOWER **Concealed Pressure Balancing** Valve Rough G-7005





Information

- Anti-scald protection
- 1/2" universal inlets/outlets with male threads
- Built-in service stops
- For use with shower only configuration
- Supplied with protective plastic guard

Finishes















Brass



24K Brushed Architectural Olive Bronze Gold

Black™

Polished Chrome

Polished Nickel

SteeInox®

Unfinished (Satin Nickel)

Architectural White





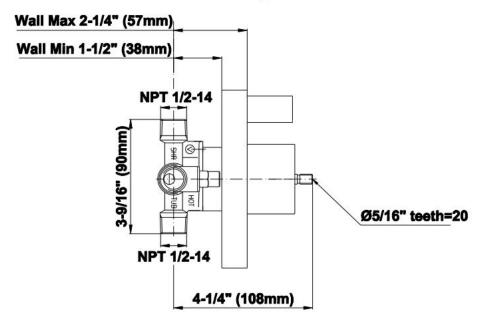
- Anti-scald protection
- 1/2" universal inlets/outlets with male threads
- Built-in service stops
- For use with shower only configuration
- Supplied with protective plastic guard

Warranty

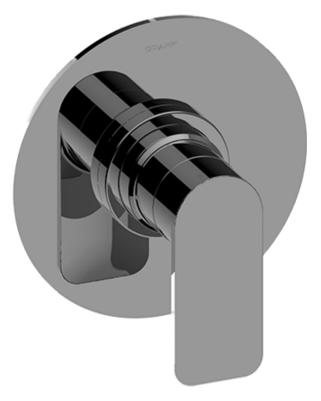
Limited lifetime warranty

For complete warranty information go to www.graff-faucets.com/en/info/faqs

Pressure Balance Rough G-7005







Information

- Single metal lever handle
- Decorative trim plate
- Use with G-7005 pressure balancing rough valve for shower-only configurations
- To complete package, you must order rough valve
- ADA

Finishes















Brass



24K Brushed Architectural Olive Bronze Gold

Black™

Polished Chrome

Polished Nickel

SteeInox® Unfinished (Satin Nickel)

Architectural White







- Single metal handle, decorative trim plate
- Use with G-7005 pressure balancing rough valve (aerated flow rate ~ 7.5 gpm @ 60 psi)

Available Finishes

- Polished Chrome G-7030-LM42S-PC
- Steelnox[®] G-7030-LM42S-SN
- Olive Bronze G-7030-LM42S-OB
- Polished Nickel G-7030-LM42S-PN
- Architectural Black[™]
 G-7030-LM42S-PC/BK
- Architectural White G-7030-LM42S-PC/WT

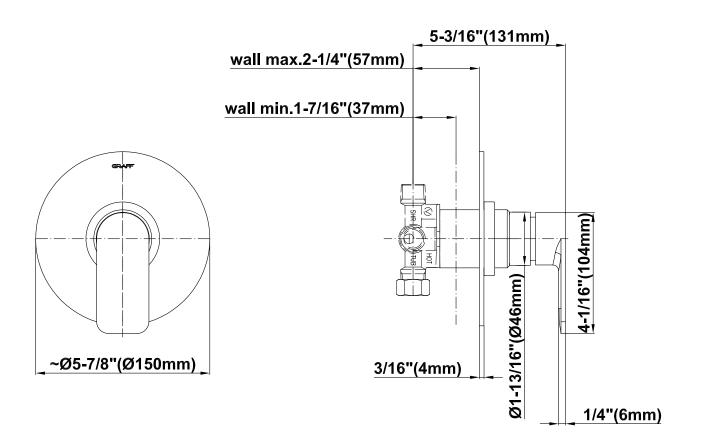
Code Compliance

• ADA

Warranty

Limited lifetime warranty

For complete warranty information go to www.graff-faucets.com/en-nam/warranty



The measurements shown are for reference only. Products and specifications shown are subject to change without notice. Revised 07/2012. <u>www.graff-faucets.com</u> | phone: 800-959-4723





Information

- 1/4" thick
- 169 no-clog, easy-clean rubber spray nozzles
- Recommended use with ceiling shower arm
- Recommended for use at no more than 10 degrees tilt
- Showerhead flow rate \leq 1.8 max gpm
- CALGreen

Finishes















Brass



Architectural White

Gold

24K Brushed Architectural Olive Bronze Black™

Polished Chrome

Polished Nickel

Steelnox® Unfinished (Satin Nickel)





- 1/4" thick
- 169 no-clog, easy-clean rubber spray nozzles
- Showerhead flow rate ≤ 1.8 max gpm

Available Finishes

- Polished Chrome
 G-8449-PC
- Brushed Nickel
 G-8449-PN
- Polished Nickel G-8449-BNi
- Unfinished Brass* G-8449-UB*
- Steelnox G-8449-SN
- Olive Brass*
 G-8449-OB*
- Architectual Black with Chrome Accents* G-8449-PC/BK*
- Brushed Gold*
 G-8449-BAU

* Special order finish- call for availability

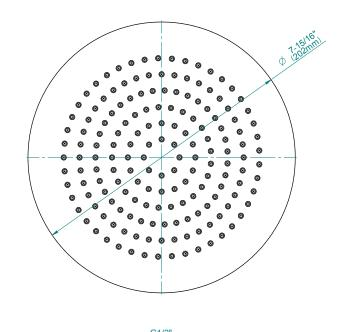
Code Compliance

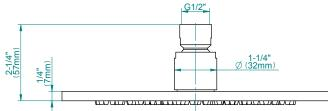
CALGreen

Warranty

Limited lifetime warranty

For complete warranty information go to www.graff-designs.com/en-nam/warranty





The measurements shown are for reference only. Products and specifications shown are subject to change without notice. Revised 12/2017
<u>www.graff-designs.com</u> | phone: 800-954-4723





Information

- Includes arm and solid round flange
- 1/2" NPT male thread inlet
- For use with all showerheads

Finishes















Architectural White

Gold

24K Brushed Architectural Olive Bronze Black™

Polished Chrome

Polished Nickel

Steelnox® (Satin Nickel)

Unfinished Brass



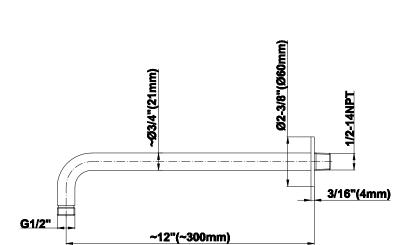


- Includes arm and round flange
- 1/2" NPT male thread inlet
- For use with all showerheads

Warranty

Limited lifetime warranty

For complete warranty information go to www.graff-designs.com/en-nam/warranty



GRAFF[®]

Available Finishes

- Polished Chrome G-8503-PC
- Polished Nickel
 G-8503-PN
- Brushed Nickel G-8503-BNi
- Unfinished Brushed Brass* G-8503-UBB*
- Unfinished Brass*
 G-8503-UB*
- Matte Black*
 G-8503-MBK*
- Architectural Black*
 G-8503-BK*
- Architectural White* G-8503-WT*
- Steelnox (Satin Nickel)* G-8503-SN*
- Olive Brass*
 G-8503-OB*
- Gunmetal* G-8503-GM*
- Vintage Brushed Brass*
 G-8503-VBB*
- OR'osa PVD*
 G-8503-RG*
- Brushed OR'osa PVD* G-8503-BRG*
- Onyx PVD* G-8503-OX*
- Brushed Onyx PVD*
 G-8503-BOX*
- Polished Brass PVD* G-8503-PB*
- Brushed Brass PVD* G-8503-BB*
- 24K Brushed Gold* G-8503-BAU*
- 24K Gold*
 G-8503-AU*
- Gunmetal Distressed* G-8503-GMD*

* Special order finish- call for availability

The measurements shown are for reference only. Products and specifications shown are subject to change without notice. Revised 10/2019
<u>www.graff-designs.com</u> | phone: 800-954-4723