63" MEILYN **ACRYLIC DOUBLE** SLIPPER TUB

63"

28"

30"

Water depth: 17-1/2" to top of tub

Water depth: 13-1/2" to overslow

L:

W:

H:

Cat. No.





Features:

- Interior and exterior walls acrylic sheets
- ► Space between walls partially filled with fiberglass & resin
- ► No faucet holes
- Continouous rolled rim
- ► No overflow
- Imperial feet built-in adjusters
- Tub is thoroughly inspected before shipment

Feet Finishes:

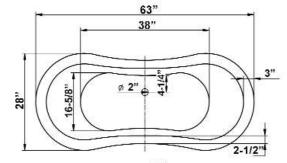
BN Brushed Nickel **CP** Polished Chrome **PB** Polished Brass **ORB** Oil Rubbed Bronze

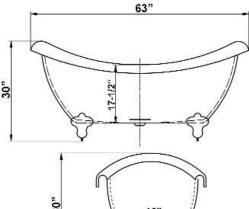


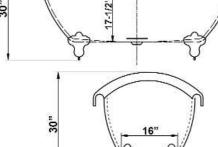
WARNING: This product can expose you to chemicals, including Toluene and Styrene, which are known to the state of California to cause cancer and birth defects or other reproductive harm.

For more information go to www.P65Warnings.ca.gov

Custom Colors Available (inside of tub is always white enamel): Painted bathtubs are considered "special order" and are not returnable \$160 Bisque or Black \$250 Designer Color







The following is recommended for ADSN63I tubs: •Faucets: part #4602, 4022 or 4025 •Rigid, free standing supplies:part #4502 •Leg tub drain: part #5599LT or #5599TS Overflow can be drilled. With overflow drilled this tub requires drain 5599. Tubs that have been drilled with overflow are "special order" and

Gallon Capacity: Shipping Weight: Empty Weight: Filled Weigh:

43 296 lbs. 100 lbs. 459 lbs.

are not returnable.

Dimensions of fixture are nominal and specifications subject to change without notice.

