

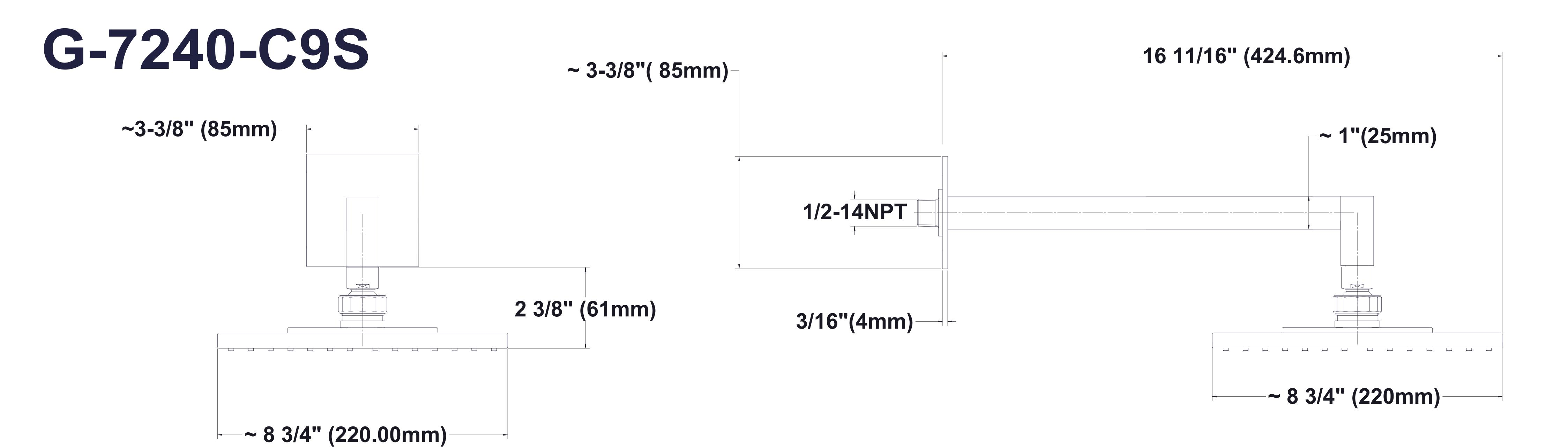
G-7240-C9S

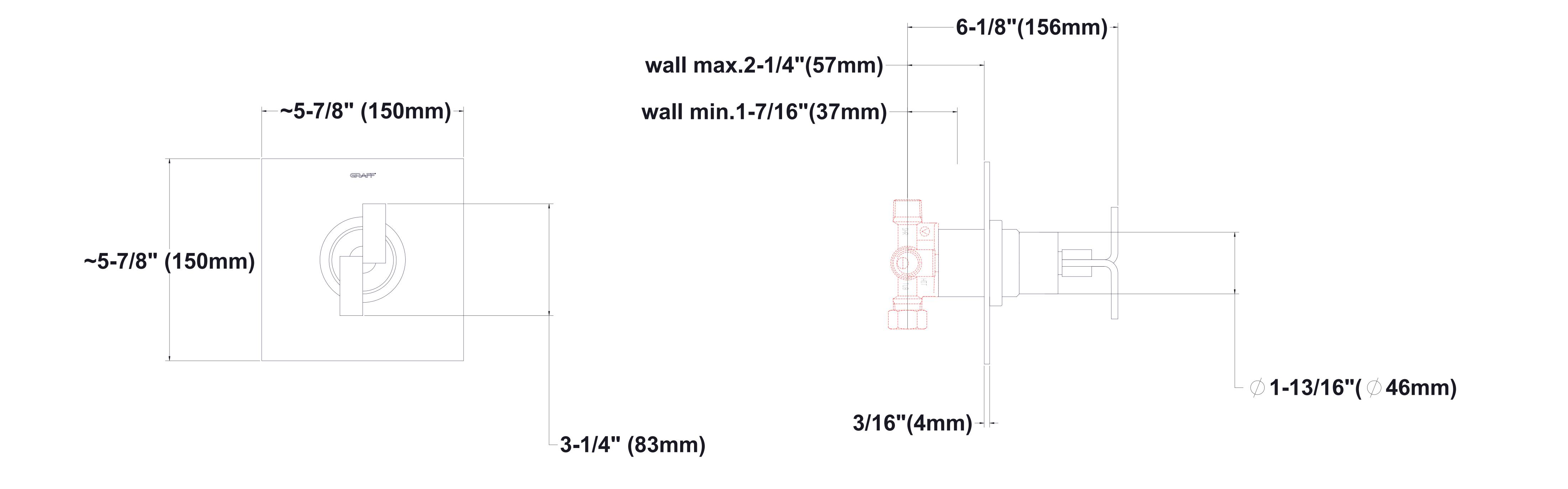




## Information

- 1/2" Rough Valve, Trim Plate, and Handle
- 8" Showerhead with 12" Arm & Flange
- Showerhead Features No-Clog, Easy-Clean Spray Nozzles
- 1/2" Rough Valve Flow Rate ~7.5 gpm @60 psi
- Flow Rates: showerhead ≤2.0 max gpm
- ADA
- CALGreen







G-7005



# Information

- Anti-scald protection
- 1/2" universal inlets/outlets with male threads
- Built-in service stops
- For use with shower only configuration
- Supplied with protective plastic guard



Polished Chrome



Steelnox® (Satin Nickel)





#### **Product Features**

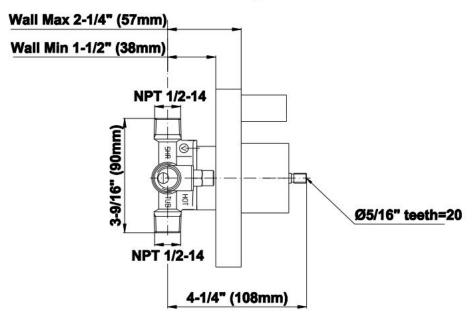
- Anti-scald protection
- 1/2" universal inlets/outlets with male threads
- Built-in service stops
- For use with shower only configuration
- Supplied with protective plastic guard

# Warranty

• Limited lifetime warranty

For complete warranty information go to www.graff-faucets.com/en/info/faqs

# **Pressure Balance Rough G-7005**





G-7040-C9S-T



## Information

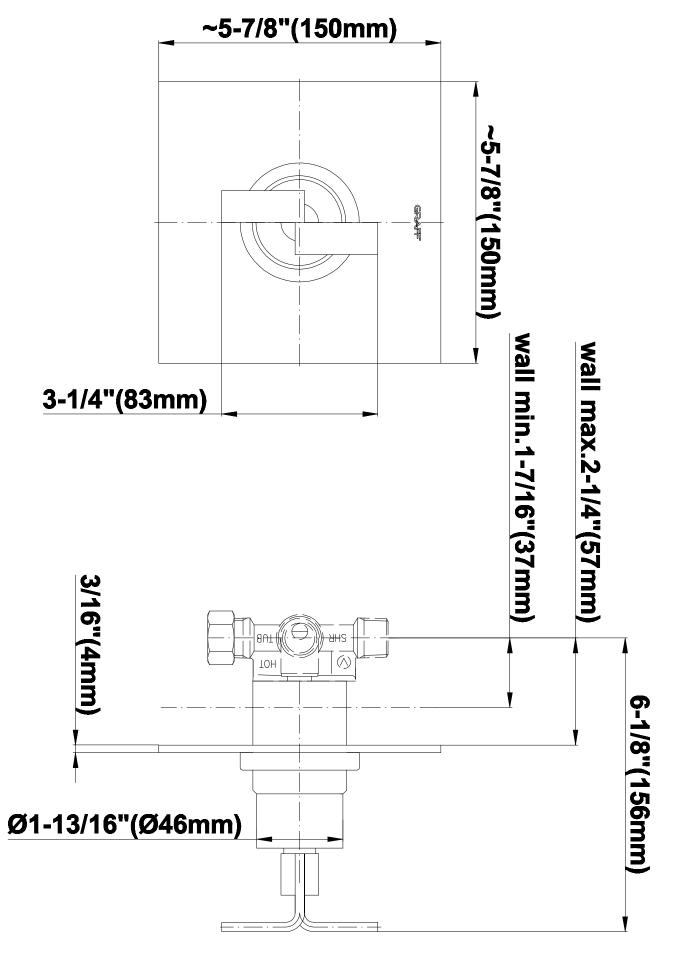
- Single metal lever handle
- Decorative trim plate
- Use with G-7005 pressure balancing rough valve for shower-only configurations
- To complete package, you must order rough valve
- ADA



Polished Chrome



Steelnox® (Satin Nickel)







#### Information

- 1/4" thick
- 144 no-clog, easy-clean rubber spray nozzles
- Recommended use with ceiling shower arm
- Recommended for use at no more than 10 degrees tilt
- Showerhead flow rate ≤ 1.8 max gpm
- CALGreen







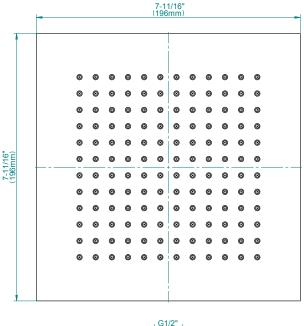
Steelnox® (Satin Nickel)

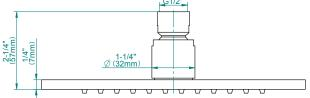




#### **Product Features**

- 1/4" thick
- 144 no-clog, easy-clean rubber spray nozzles
- Showerhead flow rate ≤ 1.8 max gpm





## Available Finishes

- Polished Chrome G-8438-PC
- Brushed NickelG-8438-PN
- Polished Nickel G-8438-BNi
- Unfinished Brass\*
  G-8438-UB\*
- Steelnox
  - G-8438-SN
- Olive Brass\* G-8438-OB\*
- Architectual Black with Chrome Accents\*
   G-8438-PC/BK\*
- Gold\* G-8438-AU\*
- Brushed Gold\*G-8438-BAU

# Code Compliance

CALGreen


# Warranty

• Limited lifetime warranty

For complete warranty information go to www.graff-designs.com/en-nam/warranty

<sup>\*</sup> Special order finish- call for availability





# Information

- Includes arm and square flange
- 1/2" NPT male thread inlet
- For use with all showerheads (especially G-8438)







Steelnox® (Satin Nickel)

