

D510044LSTC / D500444TC

Tub & Shower Trim kit Less Showerhead / Valve only Trim Kit

SPECIFICATIONS



Features/Benefits

- Includes Treysta™ Pressure Balance Ceramic Disc Cartridge
- Requires Treysta[™] Rough-In Valve, G00GS555 Series (Horizontal Inputs) or G00GS557 Series (Vertical Inputs)
- · Showerhead Sold Separately
- Diverter on Spout
- Accommodates Standard, Back-to-Back, and Thin Wall Installations



Available Color/Finishes

Please see danze.com or current price list for available finishes. Finish is defined by additional suffix.

Standards & Certifications Flow Rate



Description Color

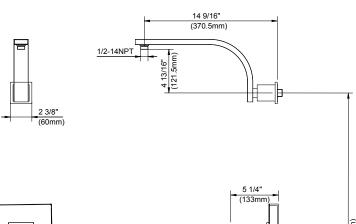


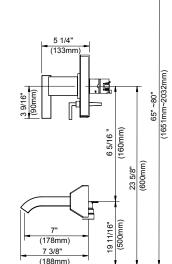


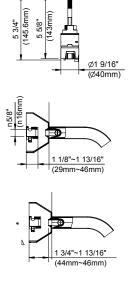


cartridge max. flow rate ⊸PSI 80 40











6 3/4" (172mm)

Submittal Information:

Name: Location: Contractor: Contact #: