SPECIFICATIONS



Features/Benefits

- 2.0 gpm (7.6 L/min) Maximum Flow Rate @80psi
- Includes Treysta™ Pressure Balance Ceramic Disc Cartridge
- Requires Treysta™ Rough-In Valve, G00GS555 Series (Horizontal Inputs) or G00GS557 Series (Vertical Inputs)
- Includes 5-Function Parma Showerhead, D460055
- Diverter on Valve
- · Accommodates Standard, Back-to-Back, and Thin Wall Installations



Available Color/Finishes

Standards & Certifications Flow Rate



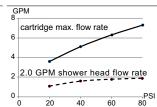
Color Description

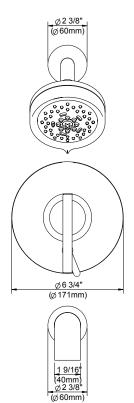
Chrome

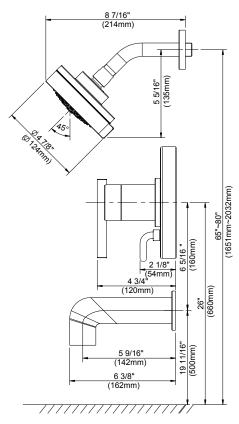
Please see danze.com or current price list for available finishes. Finish is defined by additional suffix.

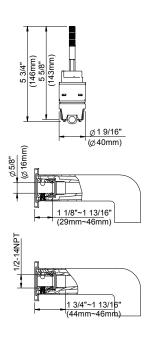












Su	bm	ittal	Inf	orn	nati	on:

Name: Location: Contractor: Contact #:

WARRANTY: Danze products are covered by a manufacturer's lifetime limited warranty for manufacturing defects.