

D500087TC / D500587TC

South Shore™

Tub & Shower & Ceramic Disc Cartridge / Shower only Trim Kit

SPECIFICATIONS



Features/Benefits

- 2.0 gpm (7.6 L/min) Maximum Flow Rate @80psi
- Includes Treysta™ Pressure Balance Ceramic Disc Cartridge
- Requires Treysta[™] Rough-In Valve, G00GS500 Series (Horizontal Inputs) or G00GS520 Series (Vertical Inputs)
- Diverter on Tub Spout
- Includes Single-Function Mono Chic Showerhead, D460058
- 6" Metal Shower Arm
- Accommodates Standard, Back-to-Back, and Thin Wall Installations



Available Color/Finishes

Standards & Certifications Flow Rate



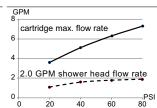
Color Description

Chrome

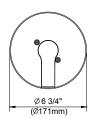
Please see danze.com or current price list for available finishes. Finish is defined by additional suffix.

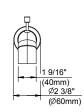


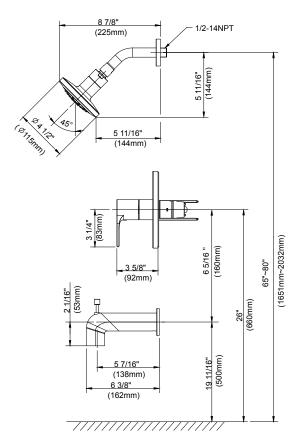


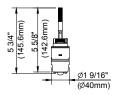


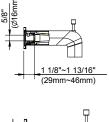


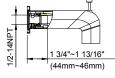












Su	bm	ittal	Inf	orn	nati	on:

Name: Location: Contractor: Contact #: