SPECIFICATIONS



Features/Benefits

- 2.0 gpm (7.6 L/min) Maximum Flow Rate @80psi
- Includes Treysta[™] Pressure Balance Ceramic Disc Cartridge
- Requires Treysta™ Rough-In Valve, G00GS500 Series (Horizontal Inputs) or G00GS520 Series (Vertical Inputs)
- Includes 5-Function Parma Showerhead, D460055
- Accommodates Standard, Back-to-Back, and Thin Wall Installations



Available Color/Finishes

Standards & Certifications Flow Rate



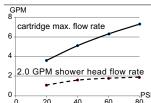
Description Color

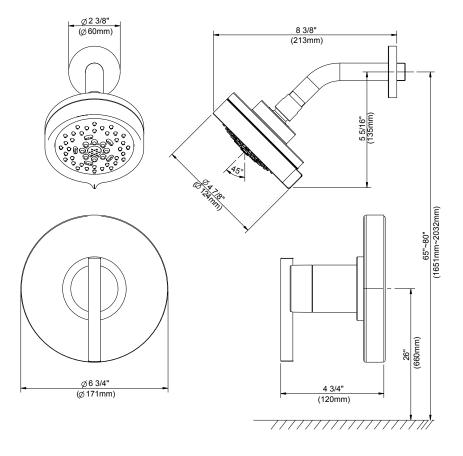
Chrome

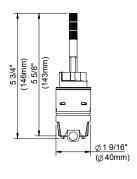
Please see danze.com or current price list for available finishes. Finish is defined by additional suffix.











Name: Contractor: Location: Contact #: