

D502062TC / D502562TC

Mid-town®

Tub & Shower Trim kit / Shower only Trim Kit

SPECIFICATIONS

Features/Benefits



- 2.0 gpm (7.6 L/min) Maximum Flow Rate @80psi
- Includes Treysta™ Pressure Balance Ceramic Disc Cartridge
- Requires Treysta™ Rough-In Valve, G00GS500 Series (Horizontal Inputs) or G00GS520 Series (Vertical Inputs)
- Includes Single-Function Mono Chic Showerhead, D460059
- Diverter on Tub Spout
- · Accommodates Standard, Back-to-Back, and Thin Wall Installations



Available Color/Finishes

Standards & Certifications Flow Rate



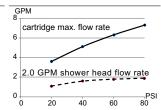
Color Description

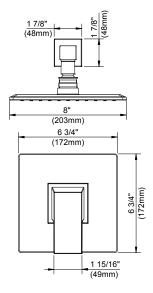
Chrome

Please see danze.com or current price list for available finishes. Finish is defined by additional suffix.

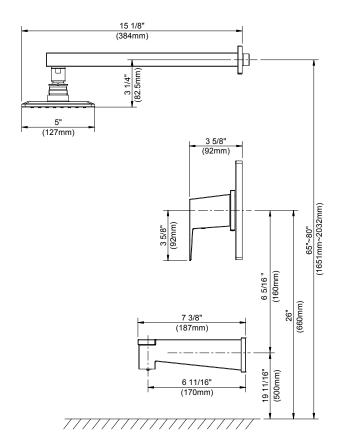


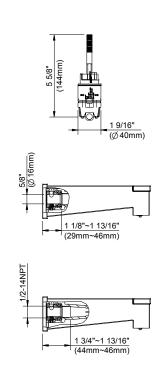












S	u	hr	ni	itt	а	П	lr	١f	o	r	n	าล	at	ti	O	n	ı:
_	u	Ο.	• • •		·u		•	•••	v			•		.,	v	•	٠.

Name: Location: Contractor:

Contact #: