

## D511030TC / D501530TC Amalfi<sup>™</sup> Single Handle Pressure Balance Shower Faucet & Ceramic Disc Cartridge

## **SPECIFICATIONS**

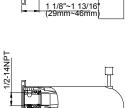
## Features/Benefits

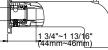
- 1.75 gpm (6.6 L/min) Maximum Flow Rate @80psi
- Includes Treysta<sup>™</sup> Pressure Balance Ceramic Disc Cartridge
- Requires Treysta™ Rough-In Valve, G00GS500 Series (Horizontal Inputs) or G00GS520 Series (Vertical Inputs)
- Diverter on Tub Spout
- Includes Single-Function Mono Chic Showerhead, D460057
- 6" Metal Shower Arm
- · Accommodates Standard, Back-to-Back, and Thin Wall Installations



	Color Description		GPM 8 cartridge max.
	Chrome Please see danze.com or current price list for available finishes. Finish is defined by additional suffix.		C5. 6 2 1.75 GPM sho 0 0 20
	8 7/8" (225mm) (225mm) (1000000000000000000000000000000000000	-1/2-14NPT	6 19/16"
			(29mm~46mm)
063/4" (0171mm) (0171mm) (19/16 (19/16 (40mm) (23/8" (050mm)	-1 4 7/16" (112mm) 5 7/16" (138mm) 6 3/8" (162mm)	(660mm) (660mm)	1 3/4"~1 13/16" (44mm~46mm)
	7777777777777777777777777777777	///	

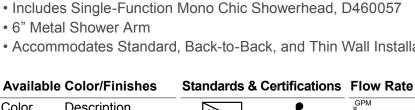
8	GPM							
-	cartridge max. flow rate							
6			~					
4	<u> </u>	/						
2	1.75	GPM s	hower h	ead flow	rate			
0	0	20	40	60				





Submittal Information:	
lame:	
ocation:	

Contractor:



Contact #:

WARRANTY: Danze products are covered by a manufacturer's lifetime limited warranty for manufacturing defects. Danze, Inc., 2500 Internationale Parkway, Woodridge, IL 60517, USA www.danze.com