# **MOEN**<sup>®</sup>

## **Specifications**

#### **DESCRIPTION**

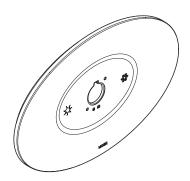
- Brass construction various finishes identified by suffix
- Designed to allow replacement of a 2 or 3 handle tub/shower valve
- Installation requires a minimum clearance of 6" between horizontal € (critical level) and spout outlet €
- Fits all 1 handle tub/showers with 7" escutcheon

#### **STANDARDS**

• Designed and manufactured to comply with the requirements of: ASME A112.18.1/ CSA B125.1 and all requirements referenced therein

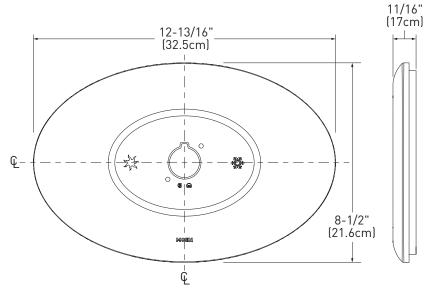
#### WARRANTY

• Warranted for one year against material or manufacturing defects

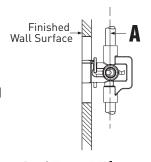


**Shower Escutcheon** 

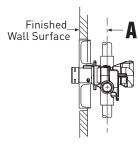
ModelFinish178755Chrome178755BNBrushed Nickel178755ORBOil Rubbed Bronze178755BLMatte Black



If dimension A in the diagrams below exceeds 2" for Posi -Temp valves or 1-5/8" for Moentrolvalves a valve extension kit will be required. Please order the 96945 series kit for Posi -Temp valves and the 137347 series kits for Moentrolvalves (must designate finish)



**Posi-Temp Valve** 



**Moentrol Valve** 

### **CRITICAL DIMENSIONS**

(DO NOT SCALE)