





## Features/Benefits

- Single Function Handshower
- 2.0 gpm( 7.6 L/min ) Maximum Flow Rate@ 80 psi

## **Available Color/Finishes**

## Standards & Certifications Flow Rate

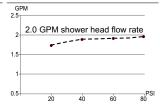
Color Description

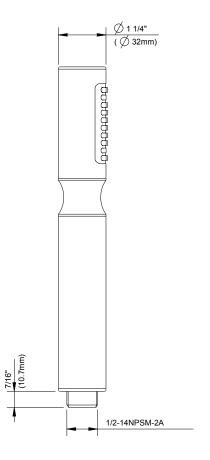
Chrome

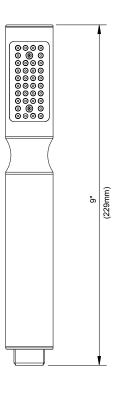
Please see danze.com or current price list for available finishes. Finish is defined by additional suffix.











Sul	bmittal	Informat	tion:

Name: Location:

Contractor: Contact #: