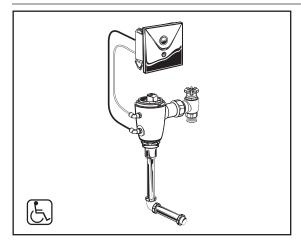


# SELECTRONIC® SENSOR OPERATED,

CONCEALED URINAL FLUSH VALVE BACK SPUD



#### **GENERAL DESCRIPTION:**

Concealed, Sensor Operated Selectronic® Flush Valve (Rear Access) for 3/4" back spud urinal.

## **PRODUCT FEATURES:**

- Pressure Compensation feature ensures accurate flush volume regardless of inlet water pressure
- Self-Cleaning Piston with integral wiper spring significantly reduces clogging and maintenance
- Selectronic® Proximity System with universal sensor provides hygienic, "hands free" operation
- State-of-the-Art Electronics prevent ghost flushing
- Dezincification Resistant semi-red brass alloy
- Fully Mechanical Manual Override Button can flush the valve without power
- Fail-Safe: Valve automatically closes upon loss of power or water pressure and does not need to be reset
- Adjustable Sanitary Flush cleans the fixture & maintains the trap seal.
- Stadium Feature: Valve automatically switches to water savings mode during periods of heavy usage
- Chemical Resistant EPDM Seals for extended life
- Adjustable tailpiece for rough-in flexibility
- Can be installed left or right handed
- All exposed parts are chrome-plated

### **INCLUDES:**

- 3/4" I.P.S. angle stop with back-flow protection and hand wheel
- 3/4" Sweat solder adapter
- 3/4" Vacuum breaker with spud coupling and flange

# **BASE MODEL: (Does Not include Power Supply)**



606B.301 Base Model, 0.125 gpf
REAR ACCESS
Fully mechanical manual override
Vandal-resistant, chrome-plated metal wall plate



- ☐ 606B.305 Base Model, 0.5 gpf SAME AS ABOVE
- ☐ 606B.310 Base Model, 1.0 gpf SAME AS ABOVE

### **POWER KITS: (Must be Purchased Separately)**

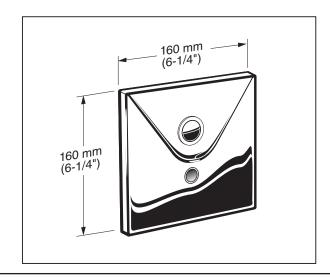
- ☐ PK00.CRP CR-P2 lithium battery and holder
- ☐ **PK00.WRK** PWRX 10-Year battery pack and holder
- □ PK00.PAC Plug-In AC transformer and capacitor module
- □ PK00.HAC Hard-Wired AC transformer, 10' extension cable and capacitor module
- ☐ PK00.MAC Multi-AC adapter and 10" extension cable

#### **OPERATING PRESSURE:**

20 psi (flowing) - 80 psi (static)

#### FLOW REQUIREMENT:

10 gpm (37.9 L/min.)



#### SUGGESTED SPECIFICATION

Electronic, sensor activated flush valve for 3/4" back spud urinal shall feature self-cleaning piston valve with integral wiper spring in refill orifice to prevent clogging. Shall feature a fully mechanical manual override that can flush the valve without power. Shall also feature a semi-red brass valve body and chrome-plated metal wall plate that includes the sensor and manual override button. Includes angle stop with back-flow protection and hand wheel. Sweat solder adapter and vacuum breaker also included. Must be installed and maintained from the rear. Flush Valve shall be American Standard Model # 606B.3\_\_.007.

© 2016 AS America Inc. (9/16)

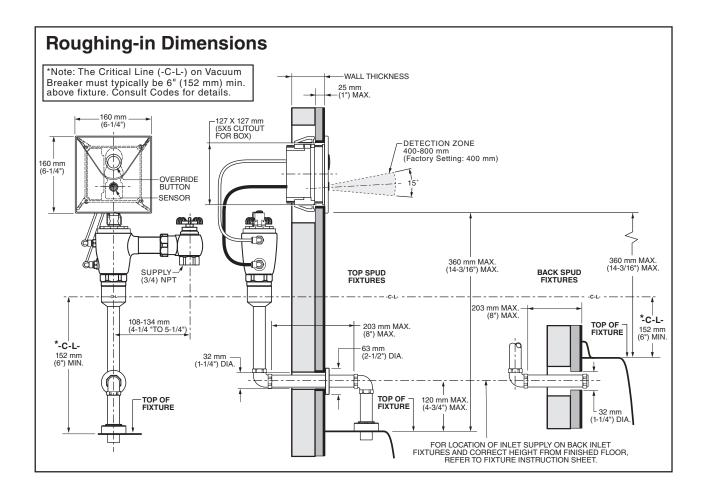


# SELECTRONIC® SENSOR OPERATED, CONCEALED URINAL FLUSH VALVE BACK SPUD

# LISTINGS:

- ASSE 1037
- ANSI/ASME A112.19.2
- ADA Compliant

**CAUTION:** Use only American Standard supplied transformers and cable sets. Using non-AS supplied cables, or cutting, splicing or modifying any components will void the warranty.



PART OF LIXIL

© 2016 AS America Inc. (9/16)