

## BOXE® SEMI-COUNTERTOP SINK

#### **BOXE® SEMI-COUNTERTOP SINK**

- □ 0342.008 Faucet holes on 8" (203mm) centers
- □ 0342.001 Center hole only (illustrated)
  - Space saving design installs on a minimum countertop depth of 13"
  - Made from fireclay china
  - · Rear overflow
  - · Self rimming with sealant
  - Cutout template and mounting kit provided (Faucet shown not included)
- 8412.000.002 Towel Bar, Chrome (optional)

#### **Nominal Dimensions:**

19-3/4" x 17-3/4" (500 x 450mm) front to back

#### **Bowl sizes:**

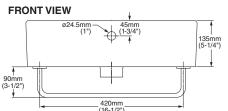
15" (381mm) wide 10-1/2" (267mm) front to back 4-1/2" (114mm) deep

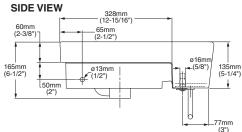
### **Compliance Certifications - Meets or Exceeds the Following Specifications:**

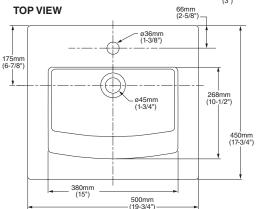
ASME A112.19.2/CSA B45.1

# To Be Specified: □ Color: □ White □ Faucet\*: □ Faucet Finish: □ Supplies & Stops: □ Trap 1-1/4" (32 mm):









#### NOTES:

\* DIMENSIONS SHOWN FOR LOCATION OF SUPPLIES AND "P" TRAP ARE SUGGESTED.

FOR COUNTERTOP CUTOUT AND INSTALLATION INSTRUCTIONS USE TEMPLATE SUPPLIED WITH SINK.

FITTINGS NOT INCLUDED AND MUST BE ORDERED SEPARATELY. INSTALLATION INSTRUCTIONS SUPPLIED WITH LAVATORY.

**IMPORTANT:** Dimensions of fixtures are nominal and may vary within the range of tolerances established by ANSI Standard ASME A112.19.2.

These measurements are subject to change or cancellation. No responsibility is assumed for use of superseded or voided pages.

<sup>\*</sup> See faucet section for additional models available