
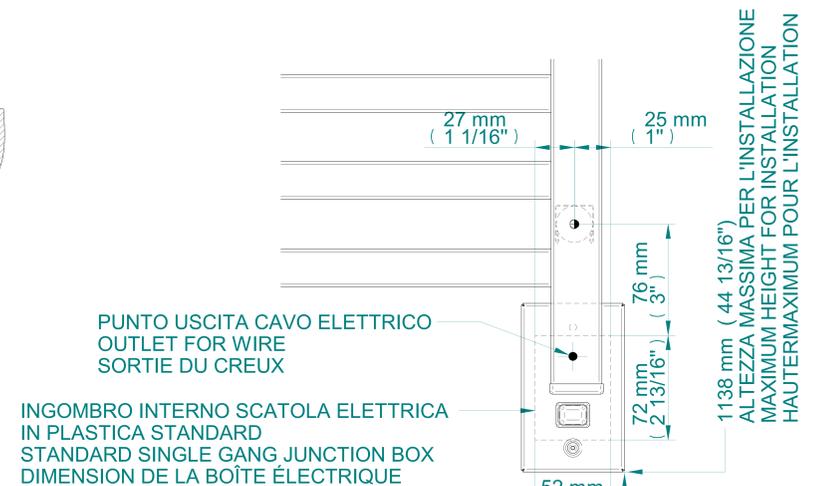
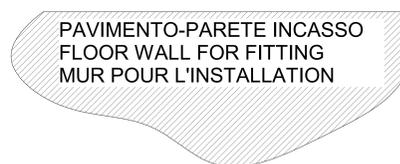



# Q 2842 P/B/V - QUADRO ELETTRICO 1084X720 mm (42 11/16"x 28 3/8")

ELECTRIC QUADRO MODEL / QUADRO ÉLECTRIQUE (RS/RL/RV 437016-220V) (RS/RL/RV 547016-115V)



INGOMBRO CON ATTACCO LUNGO  
MEASUREMENTS WITH LONG WALL BRACKETS  
MEASUREMENTS AVEC ATTACHE LONG



736 mm MAX (29")

FORO PER INSERIMENTO TASSELLO A MURO 6x30  
POSITIONING OF FASTENERS FOR FIXING TO WALL.  
FASTNERS SHOULD BE SECURED IN STUDS OR HEADERS PLACES BEHIND THE UNIT  
TROU POUR LA CHEVILLE À MUR.