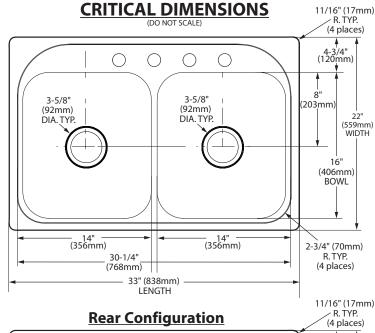
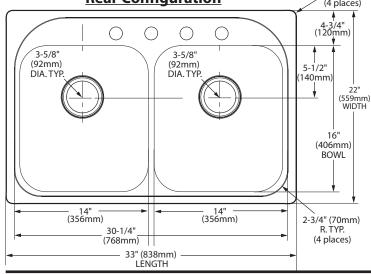
# **MOEN**<sup>®</sup>

Model Number	Faucet Holes	Depth Inches	Drain Placement	ADA/FHA Compliant*
G222163	3	6-1/2"	Center	No
G222163B	3	6-1/2"	Rear	ADA/FHA
G222164	4	6-1/2"	Center	No
G222164B (pictured)	4	6-1/2"	Rear	ADA/FHA
G222133	3	8"	Center	No
G222133B	3	8"	Rear	No
G222134	4	8"	Center	No
G222134B	4	8"	Rear	No
G222153B	3	7"	Rear	FHA
G222154B	4	7"	Rear	FHA
G222203B	3	5-1/2"	Rear	ADA/FHA
G222204B	4	5-1/2"	Rear	ADA/FHA





# Specifications



#### SINK DESCRIPTION

- 2200 Series double bowl drop in sink 22 gauge stainless steel, atte bowl finish
- U-channel mounting system SoundSHIELD<sup>™</sup> sound absorbing system

#### WARRANTY

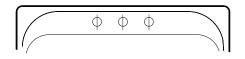
- Lifetime limited warranty to the original homeowner
- 10 year limited warranty when used in a Multi-family installation 5 year limited warranty when used in a Commercial installation
- Visit www.moen.com/customer-support/warranty for complete details and limitations

### SINK DIMENSIONS

- Overall: 33" x 21-1/2' Left Bowl: 14" x 16"
- Right Bowl: 14" x 16" Drain Size: 3-5/8"
- **CUT OUT DIMENSIONS**
- 32-1/2" x 21-1/2" with 11/16" corner radius, tolerance of plus or minus 1/16" is acceptable
- **STANDARDS**
- Third party certified to meet ASME A112.19.3/CSA B45.4 and all applicable
- \*ADA/FHA Sink compliant to ADA (ICC A117.1) and FHA accessibility specifications when installed to these required standards. Always consult with your local building department for the specific installation requirements.
- \*FHA Sink compliant to FHA accessibility specifications when installed to these required standards. Always consult with your local building department for the specific installation requirements.

# **Faucet Hole Configurations**

1-3/8" (35mm) diameter faucet holes 4" (102mm) Center



# **Installation Detail**

