Buy it for looks. Buy it for life.®

Specifications

DESCRIPTION

- · Handheld shower available in various finishes identified by suffix
- 69" double interlock spiral hose (metal)
- Double check valve in handle
- Adjustable wall bracket

OPERATION

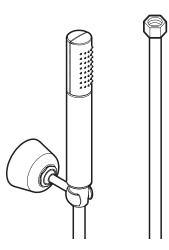
- Single function
- · Wall bracket rotates to adjust angle of hand shower

FLOW

- EP suffix models are limited to 2.0 gpm (6.7 L/min) max at 80 psi **STANDARDS**
- Designed and manufactured to comply with the applicable requirements of ASME A112.18.1/CSA B-125.1 and ASSE 1014 and all applicable specifications referenced therein
- EP suffix models are third party certified to WaterSense[®]


WARRANTY

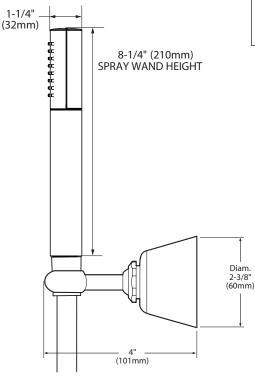
- Lifetime limited warranty against leaks, drips and finish defects to the original homeowner
- 10 year limited warranty when used in a multifamily installation
- 5 year limited warranty when used in a commercial installation Visit www.moen.com/support for complete details and limitations



Handshower with Bracket & Hose

Model: S11705 series





CRITICAL DIMENSIONS