$60 \times 36 \times 22$ inches





FEATURES ~

- Deep, ergonomic bathing well
- 1" low-profile deck
- Pre-leveled ABS support base
- Slip resistant floor
- Premium cast acrylic surface
- Limited lifetime warranty

AVAILABLE SYSTEMS

AIR BATH



- Perimeter air injectors
- Variable speed heated-air blower
- Automated purge and dry system
- Electronic control with wave and pulse features
- LED Chromatherapy
- Pre-leveled ABS support base

HOTSOAK



- 2 low-profile circulation portals
- 1.5 kW inline maintenance heater
- Ultra-quiet low flow circulation pump
- Electronic one-touch on/off control
- Heat-bent rigid PVC piping
- Pre-leveled ABS support base

DRIFTBATH 📚



- Up to 70 water portals
- Quiet, energy-efficient .75 hp pump with integrated heat-transfer
- Electronic control
- 4 high-intensity LED Chromatherapy
- Available in White or Biscuit
- Pre-leveled ABS support base



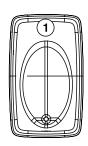




Curve 6036 Formerly Serenity 52

60 x 36 x 22

BASE MODEL	PKG. WT. LBS.	DRAIN	MODEL #	MSLP
□ Soaker	128	Universal	W52AIR6036T0	\$1,818
□ HotSoak	158	Universal	W52AIR6036HS	\$3,024
□ Air bath	158	Universal	W52AIR6036	\$4,008
□ DriftBath	179	Universal	W52AIR6036DB	\$5,236



OPTIONS $(x = insert desired option code)$	enter desired Option code	MSL
Cast acrylic stock color (COLxx): White (WH)		No charg
Cast acrylic color upgrade (COLxx): Biscuit (BI)		\$3
Cast acrylic premium color upgrade (COLUxx): Black (BK) Sterling Silver (ST) Note: DriftBath models available in White and Biscuit only.		\$38
Metallic finish suction fitting (MSxx): HotSoak premium color models only Chrome (CH) Polished Brass (BR) Brushed Nickel (SN)		No charg
Magnetic pillow (MPxxxxx): White (WHPIL) Black (BKPIL)		\$10
Cable drive waste & overflow: Chrome (CDCHCD)		\$34
Cable drive waste & overflow, color-matched (CDxxxx): Biscuit (BICD) White (WHCD)		\$39
Cable drive waste & overflow (CDxxxx): Oil Rubbed Bronze (OBCD) Polished Brass (BRCD)	Brushed Nickel (SNCD)	\$44
Linear waste & overflow (LDxxxx): Chrome (CHLO)		\$34
Linear waste & overflow (LDxxxx): Biscuit (BILO) White (WHLO)		\$39
Linear waste & overflow (LDxxxx): Oil Rubbed Bronze (OBLO) Brushed Nickel (SNLO)		\$44
Remote blower wiring kit for remote blower installation (RBK1) Air bath only. Piping and additional parts may be required.		\$18
Remote control kit (includes remote control, control box and short cable) (RCK1) Air b	ath only.	\$42
Chromatherapy, installed (CLM1) HotSoak only		\$33
Wood shipping crate (PKCR)		\$46
Rush order program* (DELQK)		\$32
Quick ship program* (DELSN)		No charç
Residential delivery with lift gate* (DELLG)		\$45
*For program terms and conditions, see page iii.		
BASE PRICE (insert MSLP of base model selected in upper table)	+\$	
OPTIONS SUB TOTAL	\$	
ORDER TOTAL	= \$	

SERENITY

PRODUCT FEATURES

For series features see section page.

ILLUSTRATION KEY

				_	
()	=	Blower	or	Pump	Location

ORDERING KEY

In the part number, "xx" means an option code must be inserted.

Cast Acrylic stock color (COLxx): ← part number

option code → White (WH)

Example: COLxx + WH = COLWH Cast Acrylic stock color in White

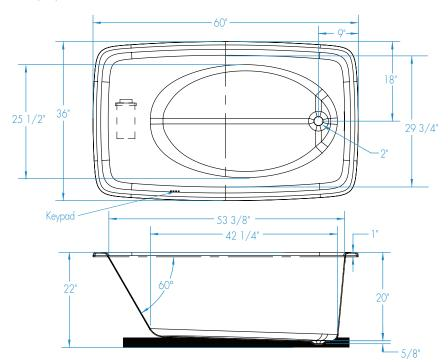
> Manufacturer reserves the right to discontinue models, colors, options and trim finishes without notice.

Customer Name:

Additional Information:

Date:





Curve 6036

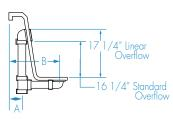
Formerly Serenity 52

 $60 \times 36 \times 22$ inches



Note: Drop-in Serenity models feature a Pre-leveled ABS Support Base.

Shown with optional linear overflow trim.



FEATURES Dimensional Tolerance ± 3/8". Dimensions needed for site preparation should be measured from the unit. Manufacturer assumes no responsibility for preparatory work.

Type and Model #	Material	System	Powered By	Heater	Controls	Drain	Pkg. Wt. Ibs
Soaker #W52AIR6036TO	Cast Acrylic	_	_	-	_	Universal	128
HotSoak #W52AIR6036HS	Cast Acrylic	Water circulation	Pump	1.5 kW Inline maintenance	Electronic	Universal	158
Air Bath #W52AIR6036	Cast Acrylic	Air injection	Variable speed blower	Integrated	Electronic	Universal	158
DriftBath #W52AIR6036DB	Cast Acrylic	Water circulation	Pump	Integrated	Electronic	Universal	179

DIMENSIONS inches

Width	- 1	Heigh	t Skirt
Inches		Inches	Height
60	36	22	-

PLUMBING DIMENSIONS inches

А	В	Drain Diameter / Clearance
2 1/8	9	2 / 1 5/8

NOTES:

Where applicable, utilize cut-out templates packed with unit for deck cutouts.

2) 16 x 16 minimum access required at pump/blower location(s).

3) If a (3T) tiling flange is selected, then the keypad is located opposite of the flange.

SUMP DATA inches

Capacity to Overflow	Min. Operating Capacity	WIDTH @	centerline	DEPTH @	DEPTH @ centerline	
gal	gal	Тор	Bottom	Тор	Bottom	
Standard: 75 Linear: 80	-	53 3 ⁄8	42 1/4	29 ¾	25 ½	

ELECTRICAL DATA

Component	Specification	Requirement		
Heated Blower (Air Bath)	10.5 AMP; 120V	15 AMP; 120V, separate circuit; Class A GFCI		
Pump/Heater (HotSoak)	1/15 HP; 1.5 kW; 13.5 AMP; 120V	20 AMP; 120V, separate circuit; Class A GFCI		
Pump (DriftBath)	3/4 HP; 8.8 AMP; 120V	15 AMP; 120V, separate circuit; Class A GFCI		

Each Serenity air bath is equipped with an air heating system to raise the temperature of the air entering the bath. This air temperature will be lower than the bathing temperature of the water, but will help reduce rapid decrease in water temperature. In addition, the air coming from the air jets will feel cool against the skin. This system does not heat the water.

Rev. 10.18.17