$65 \frac{3}{4} \times 42 \times 24$ inches





FEATURES ~

- Deep, ergonomic bathing well
- Suitable for undermount installation
- Pre-leveled ABS support base
- Slip resistant floor
- Premium cast acrylic surface
- Limited lifetime warranty



AVAILABLE SYSTEMS

AIR BATH



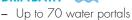
- Perimeter air injectors
- Variable speed heated-air blower
- Automated purge and dry system
- Electronic control with wave and pulse features
- LED Chromatherapy
- Pre-leveled ABS support base

HOTSOAK



- 2 low-profile circulation portals
- 1.5 kW inline maintenance heater
- Ultra-quiet low flow circulation pump
- Electronic one-touch on/off control
- Heat-bent rigid PVC piping
- Pre-leveled ABS support base

DRIFTBATH 📚



- Quiet, energy-efficient .75 hp pump with integrated heat-transfer
- Electronic control
- 4 high-intensity LED Chromatherapy
- Available in White or Biscuit
- Pre-leveled ABS support base

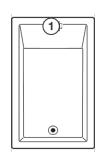




SoCo 6642 Formerly Serenity 36

65 3/4 × 42 × 24

BASE MODEL	PKG. WT. LBS.	DRAIN	MODEL #	MSLP
□ Soaker	158	Univers.	W36AIR6642T0	\$2,104
□ HotSoak	188	Univers.	W36AIR6642HS	\$3,194
\square Air bath	188	Univers.	W36AIR6642	\$4,036
□ DriftBath	199	Univers.	W36AIR6642DB	\$5,435



OPTIONS $(x = insert desired option code)$	OPTION CODE	MSLI
Cast acrylic stock color (COLxx): White (WH)		No charg
Cast acrylic color upgrade (COLxx): Biscuit (BI)		\$3.
Cast acrylic premium color upgrade (COLUxx): Black (BK) Sterling Silver (ST) Note: DriftBath models available in White and Biscuit only.		\$389
Metallic finish suction fitting (MSxx): HotSoak premium color models only Chrome (CH) Polished Brass (BR) Brushed Nickel (SN)		No charg
Color matched skirt (SKP66)		\$89
Integral tile flange (IFxx): Left Tile (LT) Right Tile (RT)		\$18
1" Low profile deck (LPD1) Note: skirt option not available with low profile deck		\$18
Bolt-on grab bars (2) (BOGBxxx): Chrome (SS2) White (WH2) Biscuit (BI2)		\$20
Bolt-on grab bars (2) (BOGBxxx): Polished Brass (BR2) Brushed Nickel (SN2) Oil Rubbed Bronze (OB2)		\$25
Magnetic pillow (MPxxxxx): White (WHPIL) Black (BKPIL)		\$10
Cable drive waste & overflow: Chrome (CDCHCD)		\$34
Cable drive waste & overflow, color-matched (CDxxxxx): Biscuit (BICD) White (WHCD)		\$39
Cable drive waste & overflow (CDxxxxx): Oil Rubbed Bronze (OBCD) Polished Brass (BRCD) Brushed Nickel (SNCD)		\$44
Linear waste & overflow (LDxxxxx): Chrome (CHLO)		\$34
Linear waste & overflow (LDxxxxx): Biscuit (BILO) White (WHLO)		\$39
Linear waste & overflow (LDxxxxx): Oil Rubbed Bronze (OBLO) Brushed Nickel (SNLO)		\$44
Remote blower wiring kit for remote blower installation (RBK1) Air bath only. Piping and additional parts may be required.		\$18
Remote control kit (includes remote control, control box and short cable) (RCK1) Air bath only.		\$42
Chromatherapy, installed (CLM1) HotSoak only		\$33
Wood shipping crate (PKCR)		\$46
Rush order program* (DELQK)		\$32
Residential delivery with lift gate* (DELLG)		\$45
*For program terms and conditions, see page iii.		
BASE PRICE (insert MSLP of base model selected in upper table) + \$ _		
ORDER TOTAL = \$ _		
ustomer Name: Date:		
dditional Information:		

SERENITY

PRODUCT FEATURES

- \cdot Automatic purge and dry cycle with water sensors
- $\cdot \, \text{Can}$ be used in undermount application
- · Universal drain

For series features see section page.

ILLUSTRATION KEY

= Blower or Pump Location

TILE FLANGE CONFIGURATIONS

3T (Alcove)



Right Tile (RT)

ORDERING KEY

In the part number, "xx" means an option code must be inserted.

Cost Acrylic stock color ((COLxx): ← part number

option code → White (WH)

Example: COLxx + WH = COLWH Cast Acrylic stock color in White

> Manufacturer reserves the right to discontinue models, colors, options and trim finishes without notice.



56 3/4" 45 3/4" Deck Width 3 1/2 Keypad 65° Deck Width 3 1/2 65 3/4"

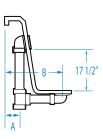
SoCo 6642

Formerly Serenity 36

 $65 \frac{3}{4} \times 42 \times 24$ inches



Note: Drop-in Serenity models feature a Pre-leveled ABS Support Base.



FEATURES Dimensional Tolerance ± 3/8". Dimensions needed for site preparation should be measured from the unit. Manufacturer assumes no responsibility for preparatory work.

		1	· ·			/ ! !	,
Type and Model #	Material	System	Powered By	Heater	Controls	Drain	Pkg. Wt. Ibs
Soaker #W36AIR6642TO	Cast Acrylic	=	-	-	-	Universal	158
HotSoak #W36AIR6642HS	Cast Acrylic	Water circulation	Pump	1.5 kW Inline maintenance	Electronic	Universal	188
Air Bath #W36AIR6642	Cast Acrylic	Air injection	Variable speed blower	Integrated	Electronic	Universal	188
DriftBath #W36AIR6642DB	Cast Acrylic	Water circulation	Pump	Integrated	Electronic	Universal	199

DIMENSIONS inches

Width	Depth	Height	Skirt
Inches	Inches	Inches	Height
65 3⁄4	42	24	_

PLUMBING DIMENSIONS inches

А	В	Drain Diameter / Clearance
3	10 1/2	2 /13/4

NOTES:

1) Where applicable, utilize cut-out templates packed with unit for deck cutouts.

- 2) 16×16 minimum access required at pump/blower location(s).
- 3) For Low Profile Deck, framing height will need to be increased by an additional $1^{\prime\prime}$.
- 4) If a (3T) tiling flange is selected, then the keypad is located opposite of the flange.

SUMP DATA inches

Capacity to Overflow	Min. Operating Capacity	WIDTH @ centerline		DEPTH @	DEPTH @ centerline	
gal	gal	Тор	Bottom	Тор	Bottom	
115	-	56 ¾	45 ¾	34	29 ½	

ELECTRICAL DATA

Component	Specification	Requirement	
Heated Blower (Air Bath)	10.5 AMP; 120V	15 AMP; 120V, separate circuit; Class A GFCI	
Pump (HotSoak)	1/15 HP; 1.3 AMP; 120V	20 AMP; 120V, separate circuit;	
Heater (HotSoak)	1.5 kW; 12 AMP; 120V	Class A GFCI	
Pump (DriftBath)	3/4 HP; 8.8 AMP; 120V	15 AMP; 120V, separate circuit; Class A GFCI	

Each Serenity air bath is equipped with an air heating system to raise the temperature of the air entering the bath. This air temperature will be lower than the bathing temperature of the water, but will help reduce rapid decrease in water temperature. In addition, the air coming from the air jets will feel cool against the skin. This system does not heat the water.

Rev. 10.18.17