

60 x 42 x 23 1/8 inches





* Note: Availability of individual models varies by Regional Servicing Plant. Please consult your price list and/or A/B model list for availability in your area.

FEATURES ~

- Ergonomic bathing well
- Sculpted armrests
- Pre-leveled wood base
- Slip resistant floor
- Premium cast acrylic surface
- Limited 10-year warranty

AVAILABLE SYSTEMS

WHIRLPOOL A

- Pneumatic on/off control
- 8 hydrotherapy jets
 - High-flow directional jets
 - Low-profile spinning micro-jets
- .75hp whirlpool pump
- Safety suction system

AIR BATH

- Pneumatic on/off control
- Perimeter air system
- Single speed heated-air blower with purge and dry cycle







ALYDAR

60 x 42 x 23 7/8 inches

BASE MODEL	PKG. WT. LBS.	JETS	DRAIN	MODEL #	MSLP
□ Soaker	112	0	Universal	W5660620	\$1,471
□ Whirlpool	162	8	Universal	W5660621	\$2,383
□ Air bath	142	0	Universal	W5660620A	\$2,490





shown with optional tile flange (island standard)

	• • • • • • • • • • • • • • • • • • • •	,
OPTIONS (x = insert desired option code)	ENTER DESIRED OPTION CODE	MSLP
Cast acrylic stock color (COLxx): White (WH)		No charge
Cast acrylic color upgrade (COLxx): Biscuit (BI)		\$35
Color matched skirt: (60ACSK)		\$855
Integral tile flange (IFxx): Left Tile (LT) Right Tile (RT)		\$67
Pump / blower location (PLxx): Standard Location (L1) Location 2 (L2) Location 3 (L3) Location 4 (L4) Location (L5)		No charge
Magnetic pillow (MPxxxxxx): White (WHPIL) Black (BKPIL)		\$105
Cable drive waste & overflow: Chrome (CDCHCD)		\$345
Cable drive waste & overflow, color-matched (CDxxxxx): Biscuit (BICD) White (WHCD)		\$390
Cable drive waste & overflow (CDxxxxx): Oil Rubbed Bronze (OBCD) Polished Brass (BRCD) Brushed Nickel (SNCD)		\$440
Inline heater - 1.5kW, factory installed (whirlpool only) (HTH1)		\$400
Wood shipping crate (PKCR)		\$460
Rush order program* (DELQK)		\$325
Residential delivery with lift gate* (DELLG)		\$454
*For program terms and conditions, see page iii.		
ASE PRICE (insert MSLP of base model selected in upper table) + \$		
OPTIONS SUB TOTAL \$		
ORDER TOTAL = \$		

BUILDERS' CHOICE

PRODUCT FEATURES

- · Sculpted armrests
- · Can be used in undermount application

For series features see section page.

ILLUSTRATION KEY

=	Blower	or	Pump	Location

TILE FLANGE CONFIGURATIONS

3T (Alcove)

•	
Left Tile (LT)	
•)
Right Tile (RT)	

<u>U</u>	K	<u> </u>	<u> </u>	K	N	G	K	<u> </u>	
\sim	-	_		-		_	-		

In the part number, "xx" means an option code must be inserted.

Cast Acrylic stock color (COLxx): ← part number

option code → White (WH)

Example: COLxx + WH = COLWH
Cost Acrylic stock color in White

Manufacturer reserves the right to discontinue models, colors, options and trim finishes without notice.

Customer Name: _____ Date: ______
Additional Information:

Rev. 11.10.16



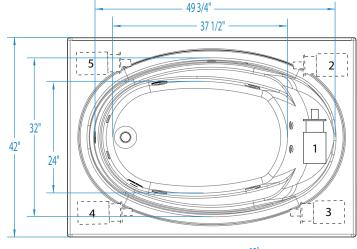
Builders' Choice Series

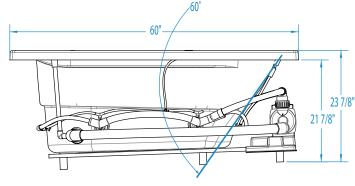
ALYDAR I

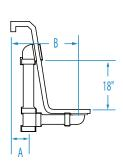
60 x 42 x 23 1/8 inches











FEATURES Dimensional Tolerance ± 3/8". Dimensions needed for site preparation should be measured from the unit. Aquatic assumes no responsibility for preparatory work.

Type and Model #W	Material	Jets	Pump	Heater	Controls	Drain	Pkg. Wt. Ibs
Soaker #W5660620	Cast Acrylic	0	-	-	-	Universal	112
Whirlpool #W5660621	Cast Acrylic	8	63 GPM	1.5 kW inline (optional)	Pneumatic	Universal	162
Air Bath #W5660620A	Cast Acrylic	0	-	Inline	Pneumatic	Universal	142

DIMENSIONS inches

Width	Depth	Height	Skirt
Overall / Net	Overall / Net	Overall / Net	Height
60	42	23 7/8 / 21 7/8	-

PLUMBING DIMENSIONS inches

А	В	Drain to Overflow	Drain Diameter / Clearance
4 3/4	9 1/2	18	2 / 3/4

NOTES:

1) Where applicable, utilize cut-out templates packed with unit for deck cutouts.

2) 16 x 16 minimum access required at pump/blower location(s).

SUMP DATA inches

Capacity to Overflow	Min. Operat- ing Capacity	WIDTH @	WIDTH @ centerline		DEPTH @ centerline	
gal	gal	Тор	Bottom	Тор	Bottom	
57	44	49 3/4	37 ½	32	24	

ELECTRICAL DATA

Component	Specification	Requirement
Pump	5 AMP; 120 V	15 AMP; 120V, separate circuit; Class A GFCI
Optional Heater (whirlpool model)	1.5KW; 12 AMP; 120 V	15 AMP; 120V, separate circuit; Class A GFCI
Heated Blower	5 AMP; 120 V	15 AMP; 120V, separate circuit; Class A GFCI

Each air bath is equipped with an air heating system to raise the temperature of the air entering the bath. This air temperature will be lower than the bathing temperature of the water, but will help reduce rapid decrease in water temperature. In addition, the air coming from the air jets will feel cool against the skin. This system does not heat the water.