

## **Vanity Installation**

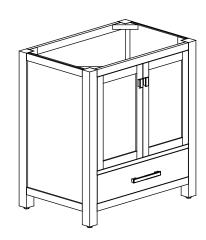
## SUGGESTED TOOLS AND MATERIALS / OUTILS ET MATÉRIAUX PROPOSÉES



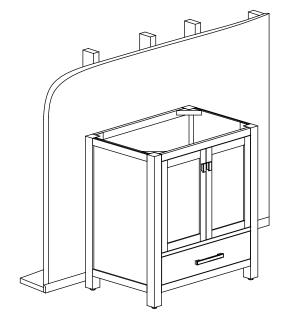
Tape Measure / Mètre à ruban

## INSTALLATION INSTRUCTIONS / Les instructions d'installation

1



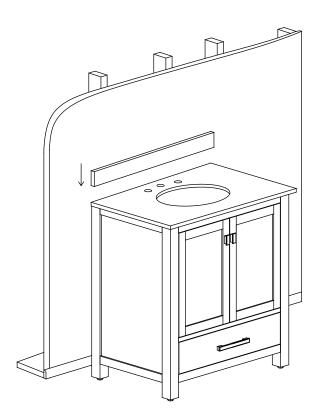
2



Remove vanity from box and examine vanity for any defects or damage.

Carefully place vanity against wall.

3



Install vanity top according to manufacturer's directions.