

# **SPECIFICATIONS**

## **6" DANZE 315 SHOWERHEAD**

## **Description**

- Metal ball joint for angle adjustment of showerhead
- Easy clean jets
- With 80 jets

## Flow & Valving

• See Chart

#### Flow Rate

• Conforms to Energy Policy Act of 1992 maximum flow rate at 80psi of 2.5gpm.

### **Standards**

- Listed IAPMO/UPC
- CSA B125
- Energy policy act of 1992

#### Warranty

Danze products are covered by a manufacturer's limited "lifetime" warranty for manufacturing defects.

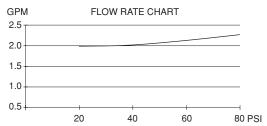


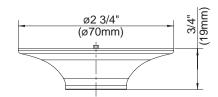
#### **Available Colors & Finish**

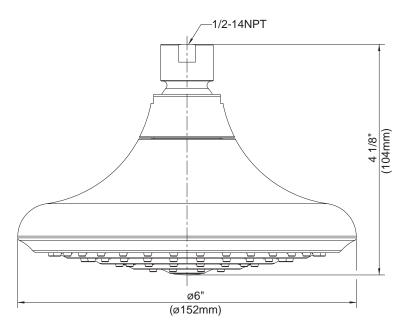
- Chrome
- Brushed Nickel (BN)











Specific Features: \_

Submitted Model No.: \_