

SPECIFICATIONS

PRINCE™ SINGLE HANDLE LAVATORY FAUCET

Model

D236010

Description

- Ceramic disc valve
- 4 $\frac{1}{2}$ " high spout, 4 $\frac{1}{2}$ " spout length, laminar flow
- 50/50 touch down drain assembly
- · Single hole mount with optional deck plate
- Flow rate: 1.5 gpm @ 60 psi

Standards



- NSF 61-9
- Energy Policy Act of 1992



- ASME A112.18.1M/A112.18.1
- NSF/ANSI 372

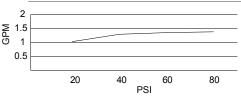


 ADA Accessibility Guidelines for Buildings and Facilities -4.27.4 Controls and Mechanisms

Warranty

Danze products are covered by a manufacturer's limited "lifetime" warranty for manufacturing defects.

Flow Rate

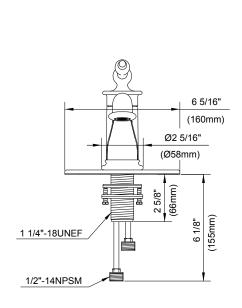


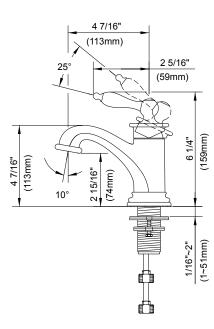


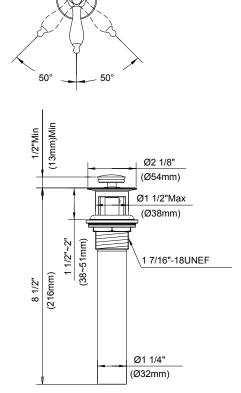


Finishes Available

- Chrome
- Other: Refer to Price List for additional finish







Metal touch down drain

Submittal Information:

Job Name:

Contractor:

Location: _____