



Information

- Floor-mount installation
- Aerated flow rate ≤ 1.2 max gpm
- Deck-mounted handle installation
- 9-7/8" spout reach
- 45"-48" spout height (approximate)
- Drain assembly not included
- Handles are required to install rough
- CALGreen





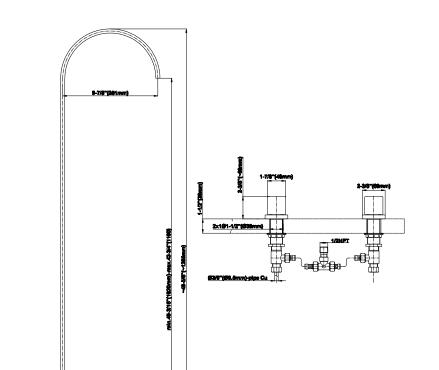
Product Features

- Floor-mount installation
- Aerated flow rate < 1.2 max gpm
- Deck-Mounted handle installation
- 9-7/8" spout reach
- 45"-48" spout height (approximate)
- Drain assembly not included
- Handles are required to install rough

Available Finishes

- Polished Chrome G-1815-C14-PC
- Polished Nickel
 G-1815-C14-PN
- Unfinished Brass*
 G-1815-C14-UB*
- Olive Bronze
 G-1815-C14-OB
- Steelnox
 G-1815-C14-SN
- Gold*G-1815-C14-AU*
- Brushed Gold*
 G-1815-C14-BAU*

^{*} Special order finish- call for availability



Code Compliance

CALGreen

Warranty

Limited lifetime warranty

For complete warranty information go to www.graff-designs.com/en-nam/warranty



C14-VS



Finishes



24K Gold



Gold



Black™





24K Brushed Architectural Matte Black Olive Bronze



Polished Chrome



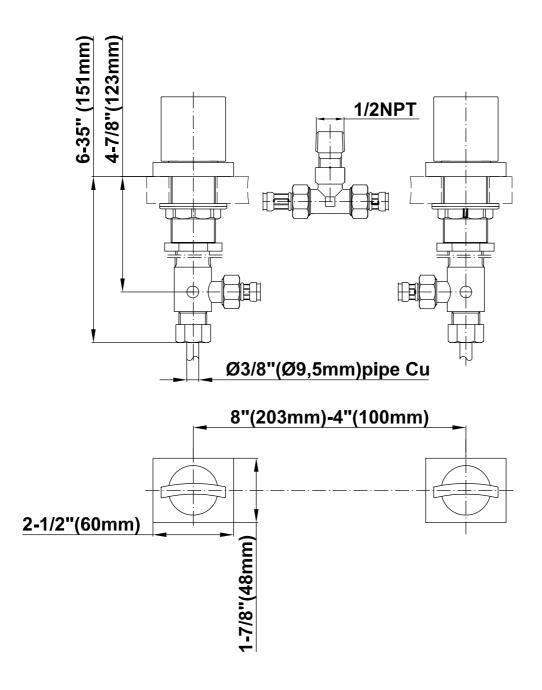
Polished Nickel



 $SteeInox \\ \circledR$ (Satin Nickel)



C14-VS SADE, TARGA, LUNA Series









Finishes



24K Gold



Gold



24K Brushed Architectural Matte Black Olive Bronze Black™









Polished Chrome



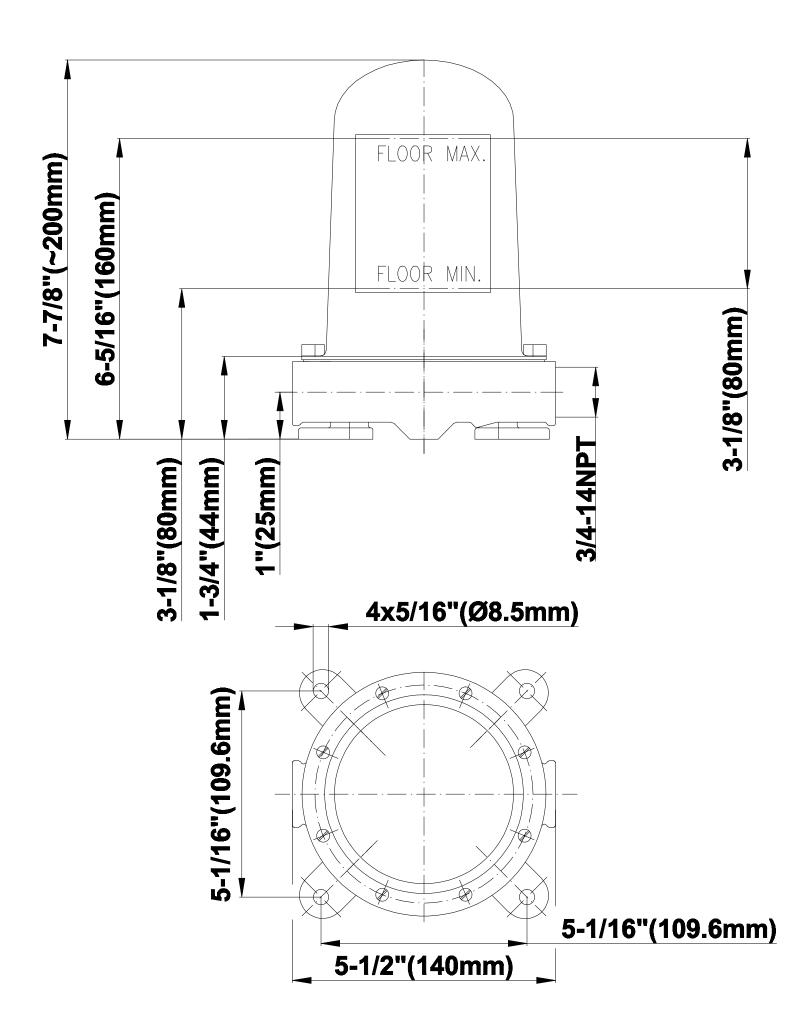
Polished Nickel



SteeInox® (Satin Nickel)




G-1050Rough









Information

G-1815-T

- Floor-mount installation
- Aerated Flow Rate ~2.2 gpm @60 psi
- 9-7/8" spout reach
- 45"-48" spout height (approximate)
- Drain assembly not included

Finishes



24K Gold



Gold



Black™





24K Brushed Architectural Matte Black Olive Bronze



Polished Chrome



Polished Nickel



SteeInox® (Satin Nickel)



Architectural White

G-1815-T SPOUT

SADE Series

